

Exemplary Cost Disclosure

OTC Rates Products: Caps, Floors, Collars For terms of: 5 years and 10 years



Please scroll or click on a product name or term to get displayed the respective exemplary cost disclosure.

To come back to this index please click on Deutsche Bank logo.

Term	Cost information for an example trade relating to an OTC derivatives transaction	Page
	(i.e. not securitized, not listed derivative financial instrument)	_
5 years	Interest rate cap (client buys option)	1 - 4
10 years		
5 years	Interest rate cap (client buys option, period premium payments)	5 - 8
10 years		
5 years	Interest rate cap with contingent premium (client buys option)	9 - 12
10 years		
5 years	Two strike cap (client buys option)	13 - 16
10 years		
5 years	Two strike cap (client buys option, periodic premium payments)	17 - 20
10 years		
5 years	Interest rate collar (client buys interest rate cap and sells interest rate floor)	21 - 24
10 years		
5 years	Interest rate collar (client buys interest rate cap and sells interest rate floor)	25 - 28
10 years		
5 years	Interest rate collar (client buys interest rate cap and sells interest rate floor)	29 - 32
10 years		
5 years	Interest rate floor (client buys option)	33 - 36
10 years		
5 years	Interest rate floor (client buys option, period premium payments)	37 - 40
10 years		
5 years	Interest rate floor (client sells option)	41 - 44
10 years		
5 years	Interest rate floor (client sells option, period premium payments)	45 - 48
10 years		



This cost information provides an overview of the costs associated with the purchase of the product and follow-up costs. It is based on various assumptions and estimates. Please make sure that you also refer to the important explanatory notes in section IV.

I. Base data for the cost information	
Product	Interest rate cap (client buys option)
Type of transaction / execution venue	OTC-derivatives / off exchange
Maturity / currency or currency pair	
Notional / Reference amount for the following cost details	€1,000,000.00

II. Breakdown of cost items

Entry costs Product costs Service costs B	€9,500.00 €2,500.00 €7,000.00	0.95% 0.25% 0.70%
Annual ongoing costs during the maturity None 	€0.00 €0.00	0.00% 0.00%
Exit costs		
on maturity of the product None 	€0.00 €0.00	0.00% 0.00%
if the transaction is unwound prior to maturity	€9,500.00	0.95%
Product costs	€2,500.00	0.25%
Service costsB	€7,000.00	0.70%

A transaction can be unwound prior to the maturity date only if an agreement is reached between the two parties.

III. Total costs and impact of the costs on the return

At the closing of the transaction estimated total costs amount to \in 9,500.00 or 0.95% (of which service costs account for \in 7,000.00 or 0.70% and product costs for \in 2,500.00 or 0.25%), all of which are incurred on purchase of the product. This amount frequently does not have to be paid separately; it is factored into the terms and conditions of the transaction and therefore reduces the market value of the product accordingly.

0.00%		In year 2	In year 3	In year 4	In year 5	in case of unwinding *
	0.95%_	0.00%		0.00%	0.00%	-0.95%
-4.00%						
-6.00%						

* The transaction can be unwound prior to the maturity date only if an agreement is reached between the two parties.

This cost information provides an overview of the costs associated with the purchase of the product and follow-up costs. The information set out above represents costs which can be applicable for the specified product structure. Actual costs may vary depending on the structure of the individual contract concerned. Actual costs depend on the changes in market price, the customised maturity and the structure of the product. Any personal taxes that may be incurred, such as investment income tax or withholding tax, are not taken into account in this cost information.

Regarding I. Base data for the cost information

The cost information has been calculated as an example on the basis of the data shown in section I. The cost information is provided regardless of whether a deal is entered into or not.

Regarding II. Breakdown of cost items

This section shows a detailed breakdown of the cost items into entry costs, ongoing costs during the life of the transaction and any exit costs. The entry and exit costs are one-off costs, whereas the ongoing costs are incurred over the entire maturity and are shown as an annual rate. The cost items, including the percentages, have been calculated on the basis of the example notional amount. Actual costs depend on the individual structure of the product and the market conditions applicable at the time the contract is entered into. The product can be unwound prior to the maturity date only if an agreement is reached between the two parties. Depending on the market performance of the transaction, the customer may be required to pay an unwind price as a precondition for any early termination of the product. The unwind price is not determined solely on the basis of the theoretical value of the transaction and calculated on the unwind date on the basis of market data and/or standard market pricing models in conjunction with Deutsche Bank AG internal calculation methodologies which may include a further margin in return for the early unwind. The entry costs have therefore been used as the basis for assumptions about the costs in connection with an early termination of the product. No ongoing costs are incurred in relation to this product during its lifespan.

Each cost item has been assigned a code letter, which refers to relevant additional information on the type of cost and payment terms and conditions and are as follows:

- A Product costs: The bank's purchase costs which can comprise of the costs of creating the product and include, for example, the Bank's hedging and structuring costs as well as the trader spread.
- B Service costs: The bank's costs charged for the investment service(s) and/or ancillary services provided to the client and includes, for example, the sales spread.

Regarding OTC-derivatives, both product and service costs frequently do not have to be paid separately; they are factored into the terms and conditions of the transaction.

Regarding III. Impact of the costs on the return

The estimated total costs have been calculated on the basis of the cost items shown in section II and the assumed product maturity. The chart shows the distribution of the costs over the maturity period of the product. The information in the chart is presented on an annual basis starting from the beginning of the transaction. The costs are shown as percentages, based on the notional as mentioned in section II. The first year of the transaction includes the entry costs plus the ongoing costs for the first year, the subsequent years each include the ongoing costs. The final year includes the proportionate ongoing costs plus the exit costs on maturity. Each column in the chart shows both product and service costs.

Information in this cost document may deviate from cost information provided in other sales documents (i.e. sales prospectus, key investor information documents and key information documents). A reason might be that cost information in these documents also take into account service costs such as inducements, costs for the operation of an investment account etc. Furthermore and with respect to Directive 2014/65/EU ("MiFID 2 – Directive") beginning Jan. 3rd 2018 additional guidelines regarding cost disclosure on a product level may exist. Therefore product costs in this cost information may deviate from cost information given in sales documents due to differing cost methodologies.



This cost information provides an overview of the costs associated with the purchase of the product and follow-up costs. It is based on various assumptions and estimates. Please make sure that you also refer to the important explanatory notes in section IV.

I. Base data for the cost information	
Product	Interest rate cap (client buys option)
Type of transaction / execution venue	OTC-derivatives / off exchange
Maturity / currency or currency pair	
Notional / Reference amount for the following cost details	€1,000,000.00

II. Breakdown of cost items

Entry costs	€19,000.00	1 .90%
Product costs	€5,000.00	0.50%
Service costsB	€14,000.00	1.40%
Annual ongoing costs during the maturity	€0.00	0.00%
None	€0.00	0.00%
Exit costs		
on maturity of the product	€0.00	0.00%
None	€0.00	0.00%
if the transaction is unwound prior to maturity	€19,000.00	1.90%
Product costs	€5,000.00	0.50%
Service costsB	€14,000.00	1.40%

A transaction can be unwound prior to the maturity date only if an agreement is reached between the two parties.

III. Total costs and impact of the costs on the return

At the closing of the transaction estimated total costs amount to $\leq 19,000.00$ or 1.90% (of which service costs account for $\leq 14,000.00$ or 1.40% and product costs for $\leq 5,000.00$ or 0.50%), all of which are incurred on purchase of the product. This amount frequently does not have to be paid separately; it is factored into the terms and conditions of the transaction and therefore reduces the market value of the product accordingly.

0.00%	In year 1	In year 2	In year 3	In year 4	In year 5	In year 6	In year 7	In year 8	In year 9	In year 10	in case of unwinding *
-2.00%		0.00%	0.00%	0.00%	0.00%	0.00%	0.00%	0.00%	0.00%	0.00%	
-4.00%	-1.90%										-1.90%
-6.00%											

*The transaction can be unwound prior to the maturity date only if an agreement is reached between the two parties.

This cost information provides an overview of the costs associated with the purchase of the product and follow-up costs. The information set out above represents costs which can be applicable for the specified product structure. Actual costs may vary depending on the structure of the individual contract concerned. Actual costs depend on the changes in market price, the customised maturity and the structure of the product. Any personal taxes that may be incurred, such as investment income tax or withholding tax, are not taken into account in this cost information.

Regarding I. Base data for the cost information

The cost information has been calculated as an example on the basis of the data shown in section I. The cost information is provided regardless of whether a deal is entered into or not.

Regarding II. Breakdown of cost items

This section shows a detailed breakdown of the cost items into entry costs, ongoing costs during the life of the transaction and any exit costs. The entry and exit costs are one-off costs, whereas the ongoing costs are incurred over the entire maturity and are shown as an annual rate. The cost items, including the percentages, have been calculated on the basis of the example notional amount. Actual costs depend on the individual structure of the product and the market conditions applicable at the time the contract is entered into. The product can be unwound prior to the maturity date only if an agreement is reached between the two parties. Depending on the market performance of the transaction, the customer may be required to pay an unwind price as a precondition for any early termination of the product. The unwind price is not determined solely on the basis of the theoretical value of the transaction and calculated on the unwind date on the basis of market data and/or standard market pricing models in conjunction with Deutsche Bank AG internal calculation methodologies which may include a further margin in return for the early unwind. The entry costs have therefore been used as the basis for assumptions about the costs in connection with an early termination of the product. No ongoing costs are incurred in relation to this product during its lifespan.

Each cost item has been assigned a code letter, which refers to relevant additional information on the type of cost and payment terms and conditions and are as follows:

- A Product costs: The bank's purchase costs which can comprise of the costs of creating the product and include, for example, the Bank's hedging and structuring costs as well as the trader spread.
- B Service costs: The bank's costs charged for the investment service(s) and/or ancillary services provided to the client and includes, for example, the sales spread.

Regarding OTC-derivatives, both product and service costs frequently do not have to be paid separately; they are factored into the terms and conditions of the transaction.

Regarding III. Impact of the costs on the return

The estimated total costs have been calculated on the basis of the cost items shown in section II and the assumed product maturity. The chart shows the distribution of the costs over the maturity period of the product. The information in the chart is presented on an annual basis starting from the beginning of the transaction. The costs are shown as percentages, based on the notional as mentioned in section II. The first year of the transaction includes the entry costs plus the ongoing costs for the first year, the subsequent years each include the ongoing costs. The final year includes the proportionate ongoing costs plus the exit costs on maturity. Each column in the chart shows both product and service costs.

Information in this cost document may deviate from cost information provided in other sales documents (i.e. sales prospectus, key investor information documents and key information documents). A reason might be that cost information in these documents als o take into account service costs such as inducements, costs for the operation of an investment account etc. Furthermore and with respect to Directive 2014/65/EU ("MiFID 2 – Directive") beginning Jan. 3rd 2018 additional guidelines regarding cost disclosure on a product level may exist. Therefore product costs in this cost information may deviate from cost information given in sales documents due to differing cost methodologies.



This cost information provides an overview of the costs associated with the purchase of the product and follow-up costs. It is based on various assumptions and estimates. Please make sure that you also refer to the important explanatory notes in section IV.

I. Base data for the cost information	
Product Type of transaction / execution venue Maturity / currency or currency pair Notional / Reference amount for the following cost details	OTC-derivatives / off exchange

II. Breakdown of cost items

Entry costs	€9,500.00	0.95%
Product costs	€2,500.00	0.25%
Service costs	€7,000.00	0.70%
Annual ongoing costs during the maturity	€0.00	0.00%
None	€0.00	0.00%
Exit costs		
on maturity of the product	€0.00	0.00%
None	€0.00	0.00%
if the transaction is unwound prior to maturity	€9,500.00	0.95%
Product costs	€2,500.00	0.25%
Service costsB	€7,000.00	0.70%

A transaction can be unwound prior to the maturity date only if an agreement is reached between the two parties.

III. Total costs and impact of the costs on the return

At the closing of the transaction estimated total costs amount to \in 9,500.00 or 0.95% (of which service costs account for \in 7,000.00 or 0.70% and product costs for \in 2,500.00 or 0.25%), all of which are incurred on purchase of the product. This amount frequently does not have to be paid separately; it is factored into the terms and conditions of the transaction and therefore reduces the market value of the product accordingly.

0.00%	In year 2	In year 3	In year 4	In year 5	in case of unwinding *
0.00% -2.00%	0.00%	0.00%	0.00%	0.00%	-0.95%
-4.00%					
-6.00%					

* The transaction can be unwound prior to the maturity date only if an agreement is reached between the two parties.

This cost information provides an overview of the costs associated with the purchase of the product and follow-up costs. The information set out above represents costs which can be applicable for the specified product structure. Actual costs may vary depending on the structure of the individual contract concerned. Actual costs depend on the changes in market price, the customised maturity and the structure of the product. Any personal taxes that may be incurred, such as investment income tax or withholding tax, are not taken into account in this cost information.

Regarding I. Base data for the cost information

The cost information has been calculated as an example on the basis of the data shown in section I. The cost information is provided regardless of whether a deal is entered into or not.

Regarding II. Breakdown of cost items

This section shows a detailed breakdown of the cost items into entry costs, ongoing costs during the life of the transaction and any exit costs. The entry and exit costs are one-off costs, whereas the ongoing costs are incurred over the entire maturity and are shown as an annual rate. The cost items, including the percentages, have been calculated on the basis of the example notional amount. Actual costs depend on the individual structure of the product and the market conditions applicable at the time the contract is entered into. The product can be unwound prior to the maturity date only if an agreement is reached between the two parties. Depending on the market performance of the transaction, the customer may be required to pay an unwind price as a precondition for any early termination of the product. The unwind price is not determined solely on the basis of the theoretical value of the transaction and calculated on the unwind date on the basis of market data and/or standard market pricing models in conjunction with Deutsche Bank AG internal calculation methodologies which may include a further margin in return for the early unwind. The entry costs have therefore been used as the basis for assumptions about the costs in connection with an early termination of the product. No ongoing costs are incurred in relation to this product during its lifespan.

Each cost item has been assigned a code letter, which refers to relevant additional information on the type of cost and payment terms and conditions and are as follows:

- A Product costs: The bank's purchase costs which can comprise of the costs of creating the product and include, for example, the Bank's hedging and structuring costs as well as the trader spread.
- B Service costs: The bank's costs charged for the investment service(s) and/or ancillary services provided to the client and includes, for example, the sales spread.

Regarding OTC-derivatives, both product and service costs frequently do not have to be paid separately; they are factored into the terms and conditions of the transaction.

Regarding III. Impact of the costs on the return

The estimated total costs have been calculated on the basis of the cost items shown in section II and the assumed product maturity. The chart shows the distribution of the costs over the maturity period of the product. The information in the chart is presented on an annual basis starting from the beginning of the transaction. The costs are shown as percentages, based on the notional as mentioned in section II. The first year of the transaction includes the entry costs plus the ongoing costs for the first year, the subsequent years each include the ongoing costs. The final year includes the proportionate ongoing costs plus the exit costs on maturity. Each column in the chart shows both product and service costs.

Information in this cost document may deviate from cost information provided in other sales documents (i.e. sales prospectus, key investor information documents and key information documents). A reason might be that cost information in these documents also take into account service costs such as inducements, costs for the operation of an investment account etc. Furthermore and with respect to Directive 2014/65/EU ("MiFID 2 – Directive") beginning Jan. 3rd 2018 additional guidelines regarding cost disclosure on a product level may exist. Therefore product costs in this cost information may deviate from cost information given in sales documents due to differing cost methodologies.



This cost information provides an overview of the costs associated with the purchase of the product and follow-up costs. It is based on various assumptions and estimates. Please make sure that you also refer to the important explanatory notes in section IV.

I. Base data for the cost information	
Product Type of transaction / execution venue Maturity / currency or currency pair Notional / Reference amount for the following cost details	OTC-derivatives / off exchange 10 years / EUR

II. Breakdown of cost items

Entry costs Product costs	€19,000.00 €5,000.00	1.90% 0.50%
 Service costs	€14,000.00 €0.00 €0.00	1.40% 0.00% 0.00%
Exit costs on maturity of the product None	€0.00 €0.00	0.00% 0.00%
if the transaction is unwound prior to maturity Product costs Service costs B	€19,000.00 €5,000.00 €14.000.00	1.90% 0.50% 1.40%

A transaction can be unwound prior to the maturity date only if an agreement is reached between the two parties.

III. Total costs and impact of the costs on the return

At the closing of the transaction estimated total costs amount to $\leq 19,000.00$ or 1.90% (of which service costs account for $\leq 14,000.00$ or 1.40% and product costs for $\leq 5,000.00$ or 0.50%), all of which are incurred on purchase of the product. This amount frequently does not have to be paid separately; it is factored into the terms and conditions of the transaction and therefore reduces the market value of the product accordingly.

0.00%	In year 1	In year 2	In year 3	In year 4	In year 5	In year 6	In year 7	In year 8	In year 9	In year 10	in case of unwinding *
-2.00%		0.00%	0.00%	0.00%	0.00%	0.00%	0.00%	0.00%	0.00%	0.00%	
-4.00%	-1.90%										-1.90%
-6.00%											

*The transaction can be unwound prior to the maturity date only if an agreement is reached between the two parties.

This cost information provides an overview of the costs associated with the purchase of the product and follow-up costs. The information set out above represents costs which can be applicable for the specified product structure. Actual costs may vary depending on the structure of the individual contract concerned. Actual costs depend on the changes in market price, the customised maturity and the structure of the product. Any personal taxes that may be incurred, such as investment income tax or withholding tax, are not taken into account in this cost information.

Regarding I. Base data for the cost information

The cost information has been calculated as an example on the basis of the data shown in section I. The cost information is provided regardless of whether a deal is entered into or not.

Regarding II. Breakdown of cost items

This section shows a detailed breakdown of the cost items into entry costs, ongoing costs during the life of the transaction and any exit costs. The entry and exit costs are one-off costs, whereas the ongoing costs are incurred over the entire maturity and are shown as an annual rate. The cost items, including the percentages, have been calculated on the basis of the example notional amount. Actual costs depend on the individual structure of the product and the market conditions applicable at the time the contract is entered into. The product can be unwound prior to the maturity date only if an agreement is reached between the two parties. Depending on the market performance of the transaction, the customer may be required to pay an unwind price as a precondition for any early termination of the product. The unwind price is not determined solely on the basis of the theoretical value of the transaction and calculated on the unwind date on the basis of market data and/or standard market pricing models in conjunction with Deutsche Bank AG internal calculation methodologies which may include a further margin in return for the early unwind. The entry costs have therefore been used as the basis for assumptions about the costs in connection with an early termination of the product. No ongoing costs are incurred in relation to this product during its lifespan.

Each cost item has been assigned a code letter, which refers to relevant additional information on the type of cost and payment terms and conditions and are as follows:

- A Product costs: The bank's purchase costs which can comprise of the costs of creating the product and include, for example, the Bank's hedging and structuring costs as well as the trader spread.
- B Service costs: The bank's costs charged for the investment service(s) and/or ancillary services provided to the client and includes, for example, the sales spread.

Regarding OTC-derivatives, both product and service costs frequently do not have to be paid separately; they are factored into the terms and conditions of the transaction.

Regarding III. Impact of the costs on the return

The estimated total costs have been calculated on the basis of the cost items shown in section II and the assumed product maturity. The chart shows the distribution of the costs over the maturity period of the product. The information in the chart is presented on an annual basis starting from the beginning of the transaction. The costs are shown as percentages, based on the notional as mentioned in section II. The first year of the transaction includes the entry costs plus the ongoing costs for the first year, the subsequent years each include the ongoing costs. The final year includes the proportionate ongoing costs plus the exit costs on maturity. Each column in the chart shows both product and service costs.

Information in this cost document may deviate from cost information provided in other sales documents (i.e. sales prospectus, key investor information documents and key information documents). A reason might be that cost information in these documents also take into account service costs such as inducements, costs for the operation of an investment account etc. Furthermore and with respect to Directive 2014/65/EU ("MiFID 2 – Directive") beginning Jan. 3rd 2018 additional guidelines regarding cost disclosure on a product level may exist. Therefore product costs in this cost information may deviate from cost information given in sales documents due to differing cost methodologies.



This cost information provides an overview of the costs associated with the purchase of the product and follow-up costs. It is based on various assumptions and estimates. Please make sure that you also refer to the important explanatory notes in section IV.

I. Base data for the cost information				
Product	Interest rate cap with contingent premium (client buys optior			
Type of transaction / execution venue	OTC-derivatives / off exchang			
Maturity / currency or currency pair				
Notional / Reference amount for the following cost details	€1,000,000.00			
II. Breakdown of cost items				
Entry costs	€9,500.00 0.95%			
Product costs	<u>A</u> €2,500.00 0.25%			
Service costs	B €7,000.00 0.70%			

Annual ongoing costs during the maturity None 	€0.00 €0.00	0.00% 0.00%
Exit costs		
on maturity of the product	€0.00	0.00%
None	€0.00	0.00%
if the transaction is unwound prior to maturity	€9,500.00	0.95%
Product costs	€2,500.00	0.25%
Service costsB	€7,000.00	0.70%

A transaction can be unwound prior to the maturity date only if an agreement is reached between the two parties.

III. Total costs and impact of the costs on the return

At the closing of the transaction estimated total costs amount to \in 9,500.00 or 0.95% (of which service costs account for \in 7,000.00 or 0.70% and product costs for \in 2,500.00 or 0.25%), all of which are incurred on purchase of the product. This amount frequently does not have to be paid separately; it is factored into the terms and conditions of the transaction and therefore reduces the market value of the product accordingly.

0.00%		In year 2	In year 3	In year 4	In year 5		in case of unwinding *
	0.95%_	0.00%			0.00%		 -0.95%
-4.00%							
-6.00%							

* The transaction can be unwound prior to the maturity date only if an agreement is reached between the two parties.

This cost information provides an overview of the costs associated with the purchase of the product and follow-up costs. The information set out above represents costs which can be applicable for the specified product structure. Actual costs may vary depending on the structure of the individual contract concerned. Actual costs depend on the changes in market price, the customised maturity and the structure of the product. Any personal taxes that may be incurred, such as investment income tax or withholding tax, are not taken into account in this cost information.

Regarding I. Base data for the cost information

The cost information has been calculated as an example on the basis of the data shown in section I. The cost information is provided regardless of whether a deal is entered into or not.

Regarding II. Breakdown of cost items

This section shows a detailed breakdown of the cost items into entry costs, ongoing costs during the life of the transaction and any exit costs. The entry and exit costs are one-off costs, whereas the ongoing costs are incurred over the entire maturity and are shown as an annual rate. The cost items, including the percentages, have been calculated on the basis of the example notional amount. Actual costs depend on the individual structure of the product and the market conditions applicable at the time the contract is entered into. The product can be unwound prior to the maturity date only if an agreement is reached between the two parties. Depending on the market performance of the transaction, the customer may be required to pay an unwind price as a precondition for any early termination of the product. The unwind price is not determined solely on the basis of the theoretical value of the transaction and calculated on the unwind date on the basis of market data and/or standard market pricing models in conjunction with Deutsche Bank AG internal calculation methodologies which may include a further margin in return for the early unwind. The entry costs have therefore been used as the basis for assumptions about the costs in connection with an early termination of the product. No ongoing costs are incurred in relation to this product during its lifespan.

Each cost item has been assigned a code letter, which refers to relevant additional information on the type of cost and payment terms and conditions and are as follows:

- A Product costs: The bank's purchase costs which can comprise of the costs of creating the product and include, for example, the Bank's hedging and structuring costs as well as the trader spread.
- B Service costs: The bank's costs charged for the investment service(s) and/or ancillary services provided to the client and includes, for example, the sales spread.

Regarding OTC-derivatives, both product and service costs frequently do not have to be paid separately; they are factored into the terms and conditions of the transaction.

Regarding III. Impact of the costs on the return

The estimated total costs have been calculated on the basis of the cost items shown in section II and the assumed product maturity. The chart shows the distribution of the costs over the maturity period of the product. The information in the chart is presented on an annual basis starting from the beginning of the transaction. The costs are shown as percentages, based on the notional as mentioned in section II. The first year of the transaction includes the entry costs plus the ongoing costs for the first year, the subsequent years each include the ongoing costs. The final year includes the proportionate ongoing costs plus the exit costs on maturity. Each column in the chart shows both product and service costs.

Information in this cost document may deviate from cost information provided in other sales documents (i.e. sales prospectus, key investor information documents and key information documents). A reason might be that cost information in these documents also take into account service costs such as inducements, costs for the operation of an investment account etc. Furthermore and with respect to Directive 2014/65/EU ("MiFID 2 – Directive") beginning Jan. 3rd 2018 additional guidelines regarding cost disclosure on a product level may exist. Therefore product costs in this cost information may deviate from cost information given in sales documents due to differing cost methodologies.



This cost information provides an overview of the costs associated with the purchase of the product and follow-up costs. It is based on various assumptions and estimates. Please make sure that you also refer to the important explanatory notes in section IV.

I. Base data for the cost information	
Product Type of transaction / execution venue Maturity / currency or currency pair	OTC-derivatives / off exchange
Notional / Reference amount for the following cost details	€1,000,000.00
II. Breakdown of cost items	

Entry costs	€19,000.00	1. 90 %
Product costs	€5,000.00	0.50%
Service costsB	€14,000.00	1.40%
Annual ongoing costs during the maturity	€0.00	0.00%
None	€0.00	0.00%
Exit costs		
on maturity of the product	€0.00	0.00%
None	€0.00	0.00%
if the transaction is unwound prior to maturity	€19,000.00	1.90%
Product costs	€5,000.00	0.50%
Service costsB	€14,000.00	1.40%

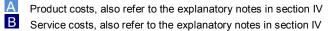
A transaction can be unwound prior to the maturity date only if an agreement is reached between the two parties.

III. Total costs and impact of the costs on the return

At the closing of the transaction estimated total costs amount to $\leq 19,000.00$ or 1.90% (of which service costs account for $\leq 14,000.00$ or 1.40% and product costs for $\leq 5,000.00$ or 0.50%), all of which are incurred on purchase of the product. This amount frequently does not have to be paid separately; it is factored into the terms and conditions of the transaction and therefore reduces the market value of the product accordingly.

0.00%	In year 1	In year 2	In year 3	In year 4	In year 5	In year 6	In year 7	In year 8	In year 9	In year 10	in case of unwinding *
-2.00%		0.00%	0.00%	0.00%	0.00%	0.00%	0.00%	0.00%	0.00%	0.00%	
-4.00%	-1.90%										-1.90%
-6.00%											

*The transaction can be unwound prior to the maturity date only if an agreement is reached between the two parties.



This cost information provides an overview of the costs associated with the purchase of the product and follow-up costs. The information set out above represents costs which can be applicable for the specified product structure. Actual costs may vary depending on the structure of the individual contract concerned. Actual costs depend on the changes in market price, the customised maturity and the structure of the product. Any personal taxes that may be incurred, such as investment income tax or withholding tax, are not taken into account in this cost information.

Regarding I. Base data for the cost information

The cost information has been calculated as an example on the basis of the data shown in section I. The cost information is provided regardless of whether a deal is entered into or not.

Regarding II. Breakdown of cost items

This section shows a detailed breakdown of the cost items into entry costs, ongoing costs during the life of the transaction and any exit costs. The entry and exit costs are one-off costs, whereas the ongoing costs are incurred over the entire maturity and are shown as an annual rate. The cost items, including the percentages, have been calculated on the basis of the example notional amount. Actual costs depend on the individual structure of the product and the market conditions applicable at the time the contract is entered into. The product can be unwound prior to the maturity date only if an agreement is reached between the two parties. Depending on the market performance of the transaction, the customer may be required to pay an unwind price as a precondition for any early termination of the product. The unwind price is not determined solely on the basis of the theoretical value of the transaction and calculated on the unwind date on the basis of market data and/or standard market pricing models in conjunction with Deutsche Bank AG internal calculation methodologies which may include a further margin in return for the early unwind. The entry costs have therefore been used as the basis for assumptions about the costs in connection with an early termination of the product. No ongoing costs are incurred in relation to this product during its lifespan.

Each cost item has been assigned a code letter, which refers to relevant additional information on the type of cost and payment terms and conditions and are as follows:

- A Product costs: The bank's purchase costs which can comprise of the costs of creating the product and include, for example, the Bank's hedging and structuring costs as well as the trader spread.
- B Service costs: The bank's costs charged for the investment service(s) and/or ancillary services provided to the client and includes, for example, the sales spread.

Regarding OTC-derivatives, both product and service costs frequently do not have to be paid separately; they are factored into the terms and conditions of the transaction.

Regarding III. Impact of the costs on the return

The estimated total costs have been calculated on the basis of the cost items shown in section II and the assumed product maturity. The chart shows the distribution of the costs over the maturity period of the product. The information in the chart is presented on an annual basis starting from the beginning of the transaction. The costs are shown as percentages, based on the notional as mentioned in section II. The first year of the transaction includes the entry costs plus the ongoing costs for the first year, the subsequent years each include the ongoing costs. The final year includes the proportionate ongoing costs plus the exit costs on maturity. Each column in the chart shows both product and service costs.

Information in this cost document may deviate from cost information provided in other sales documents (i.e. sales prospectus, key investor information documents and key information documents). A reason might be that cost information in these documents als o take into account service costs such as inducements, costs for the operation of an investment account etc. Furthermore and with respect to Directive 2014/65/EU ("MiFID 2 – Directive") beginning Jan. 3rd 2018 additional guidelines regarding cost disclosure on a product level may exist. Therefore product costs in this cost information may deviate from cost information given in sales documents due to differing cost methodologies.



This cost information provides an overview of the costs associated with the purchase of the product and follow-up costs. It is based on various assumptions and estimates. Please make sure that you also refer to the important explanatory notes in section IV.

I. Base data for the cost information	
Product	Two strike cap (client buys option)
Type of transaction / execution venue	OTC-derivatives / off exchange
Maturity / currency or currency pair	
Notional / Reference amount for the following cost details	€1,000,000.00

II. Breakdown of cost items

Entry costs	€9,500.00	0.95%
Product costs	€2,500.00	0.25%
Service costsB	€7,000.00	0.70%
Annual ongoing costs during the maturity	€0.00	0.00%
None	€0.00	0.00%
Exit costs		
on maturity of the product	€0.00	0.00%
None	€0.00	0.00%
if the transaction is unwound prior to maturity	€9,500.00	0.95%
Product costs	€2,500.00	0.25%
Service costsB	€7,000.00	0.70%

A transaction can be unwound prior to the maturity date only if an agreement is reached between the two parties.

III. Total costs and impact of the costs on the return

At the closing of the transaction estimated total costs amount to \in 9,500.00 or 0.95% (of which service costs account for \in 7,000.00 or 0.70% and product costs for \in 2,500.00 or 0.25%), all of which are incurred on purchase of the product. This amount frequently does not have to be paid separately; it is factored into the terms and conditions of the transaction and therefore reduces the market value of the product accordingly.

0.00%	In year 2	In year 3	In year 4	In year 5	in case of unwinding *
0.00% -2.00%	0.00%	0.00%	0.00%	0.00%	-0.95%
-4.00%					
-6.00%					

* The transaction can be unwound prior to the maturity date only if an agreement is reached between the two parties.

This cost information provides an overview of the costs associated with the purchase of the product and follow-up costs. The information set out above represents costs which can be applicable for the specified product structure. Actual costs may vary depending on the structure of the individual contract concerned. Actual costs depend on the changes in market price, the customised maturity and the structure of the product. Any personal taxes that may be incurred, such as investment income tax or withholding tax, are not taken into account in this cost information.

Regarding I. Base data for the cost information

The cost information has been calculated as an example on the basis of the data shown in section I. The cost information is provided regardless of whether a deal is entered into or not.

Regarding II. Breakdown of cost items

This section shows a detailed breakdown of the cost items into entry costs, ongoing costs during the life of the transaction and any exit costs. The entry and exit costs are one-off costs, whereas the ongoing costs are incurred over the entire maturity and are shown as an annual rate. The cost items, including the percentages, have been calculated on the basis of the example notional amount. Actual costs depend on the individual structure of the product and the market conditions applicable at the time the contract is entered into. The product can be unwound prior to the maturity date only if an agreement is reached between the two parties. Depending on the market performance of the transaction, the customer may be required to pay an unwind price as a precondition for any early termination of the product. The unwind price is not determined solely on the basis of the theoretical value of the transaction and calculated on the unwind date on the basis of market data and/or standard market pricing models in conjunction with Deutsche Bank AG internal calculation methodologies which may include a further margin in return for the early unwind. The entry costs have therefore been used as the basis for assumptions about the costs in connection with an early termination of the product. No ongoing costs are incurred in relation to this product during its lifespan.

Each cost item has been assigned a code letter, which refers to relevant additional information on the type of cost and payment terms and conditions and are as follows:

- A Product costs: The bank's purchase costs which can comprise of the costs of creating the product and include, for example, the Bank's hedging and structuring costs as well as the trader spread.
- B Service costs: The bank's costs charged for the investment service(s) and/or ancillary services provided to the client and includes, for example, the sales spread.

Regarding OTC-derivatives, both product and service costs frequently do not have to be paid separately; they are factored into the terms and conditions of the transaction.

Regarding III. Impact of the costs on the return

The estimated total costs have been calculated on the basis of the cost items shown in section II and the assumed product maturity. The chart shows the distribution of the costs over the maturity period of the product. The information in the chart is presented on an annual basis starting from the beginning of the transaction. The costs are shown as percentages, based on the notional as mentioned in section II. The first year of the transaction includes the entry costs plus the ongoing costs for the first year, the subsequent years each include the ongoing costs. The final year includes the proportionate ongoing costs plus the exit costs on maturity. Each column in the chart shows both product and service costs.

Information in this cost document may deviate from cost information provided in other sales documents (i.e. sales prospectus, key investor information documents and key information documents). A reason might be that cost information in these documents also take into account service costs such as inducements, costs for the operation of an investment account etc. Furthermore and with respect to Directive 2014/65/EU ("MiFID 2 – Directive") beginning Jan. 3rd 2018 additional guidelines regarding cost disclosure on a product level may exist. Therefore product costs in this cost information may deviate from cost information given in sales documents due to differing cost methodologies.



This cost information provides an overview of the costs associated with the purchase of the product and follow-up costs. It is based on various assumptions and estimates. Please make sure that you also refer to the important explanatory notes in section IV.

I. Base data for the cost information	
Product	n)
Type of transaction / execution venueOTC-derivatives / off exchange	ge
Maturity / currency or currency pair10 years / EL	JR
Notional / Reference amount for the following cost details€1,000,000.	00

II. Breakdown of cost items

Entry costs	€19,000.00	1 .90%
Product costs	€5,000.00	0.50%
Service costsB	€14,000.00	1.40%
Annual ongoing costs during the maturity	€0.00	0.00%
None	€0.00	0.00%
Exit costs		
on maturity of the product	€0.00	0.00%
None	€0.00	0.00%
if the transaction is unwound prior to maturity	€19,000.00	1.90%
Product costs	€5,000.00	0.50%
Service costsB	€14,000.00	1.40%

A transaction can be unwound prior to the maturity date only if an agreement is reached between the two parties.

III. Total costs and impact of the costs on the return

At the closing of the transaction estimated total costs amount to $\leq 19,000.00$ or 1.90% (of which service costs account for $\leq 14,000.00$ or 1.40% and product costs for $\leq 5,000.00$ or 0.50%), all of which are incurred on purchase of the product. This amount frequently does not have to be paid separately; it is factored into the terms and conditions of the transaction and therefore reduces the market value of the product accordingly.

0.00%	In year 1	In year 2	In year 3	In year 4	In year 5	In year 6	In year 7	In year 8	In year 9	In year 10	in case of unwinding *
-2.00%		0.00%	0.00%	0.00%	0.00%	0.00%	0.00%	0.00%	0.00%	0.00%	
-4.00%	-1.90%										-1.90%
-6.00%											

*The transaction can be unwound prior to the maturity date only if an agreement is reached between the two parties.

This cost information provides an overview of the costs associated with the purchase of the product and follow-up costs. The information set out above represents costs which can be applicable for the specified product structure. Actual costs may vary depending on the structure of the individual contract concerned. Actual costs depend on the changes in market price, the customised maturity and the structure of the product. Any personal taxes that may be incurred, such as investment income tax or withholding tax, are not taken into account in this cost information.

Regarding I. Base data for the cost information

The cost information has been calculated as an example on the basis of the data shown in section I. The cost information is provided regardless of whether a deal is entered into or not.

Regarding II. Breakdown of cost items

This section shows a detailed breakdown of the cost items into entry costs, ongoing costs during the life of the transaction and any exit costs. The entry and exit costs are one-off costs, whereas the ongoing costs are incurred over the entire maturity and are shown as an annual rate. The cost items, including the percentages, have been calculated on the basis of the example notional amount. Actual costs depend on the individual structure of the product and the market conditions applicable at the time the contract is entered into. The product can be unwound prior to the maturity date only if an agreement is reached between the two parties. Depending on the market performance of the transaction, the customer may be required to pay an unwind price as a precondition for any early termination of the product. The unwind price is not determined solely on the basis of the theoretical value of the transaction and calculated on the unwind date on the basis of market data and/or standard market pricing models in conjunction with Deutsche Bank AG internal calculation methodologies which may include a further margin in return for the early unwind. The entry costs have therefore been used as the basis for assumptions about the costs in connection with an early termination of the product. No ongoing costs are incurred in relation to this product during its lifespan.

Each cost item has been assigned a code letter, which refers to relevant additional information on the type of cost and payment terms and conditions and are as follows:

- A Product costs: The bank's purchase costs which can comprise of the costs of creating the product and include, for example, the Bank's hedging and structuring costs as well as the trader spread.
- B Service costs: The bank's costs charged for the investment service(s) and/or ancillary services provided to the client and includes, for example, the sales spread.

Regarding OTC-derivatives, both product and service costs frequently do not have to be paid separately; they are factored into the terms and conditions of the transaction.

Regarding III. Impact of the costs on the return

The estimated total costs have been calculated on the basis of the cost items shown in section II and the assumed product maturity. The chart shows the distribution of the costs over the maturity period of the product. The information in the chart is presented on an annual basis starting from the beginning of the transaction. The costs are shown as percentages, based on the notional as mentioned in section II. The first year of the transaction includes the entry costs plus the ongoing costs for the first year, the subsequent years each include the ongoing costs. The final year includes the proportionate ongoing costs plus the exit costs on maturity. Each column in the chart shows both product and service costs.

Information in this cost document may deviate from cost information provided in other sales documents (i.e. sales prospectus, key investor information documents and key information documents). A reason might be that cost information in these documents als o take into account service costs such as inducements, costs for the operation of an investment account etc. Furthermore and with respect to Directive 2014/65/EU ("MiFID 2 – Directive") beginning Jan. 3rd 2018 additional guidelines regarding cost disclosure on a product level may exist. Therefore product costs in this cost information may deviate from cost information given in sales documents due to differing cost methodologies.



This cost information provides an overview of the costs associated with the purchase of the product and follow-up costs. It is based on various assumptions and estimates. Please make sure that you also refer to the important explanatory notes in section IV.

I. Base data for the cost information						
ProductTwo strike cap (client buys option, periodic premium paymen						
Type of transaction / execution venue	OTC-derivatives / off exchange					
Maturity / currency or currency pair						
Notional / Reference amount for the following cost details		€	1,000,000.00			
II. Breakdown of cost items						
Entry costs	_	€9,500.00	0.95%			
	Δ	CO 500 00	0.050/			

Product costs	€2,500.00	0.25%
Service costs	€7,000.00	0.70%
Annual ongoing costs during the maturity	€0.00	0.00%
None	€0.00	0.00%
Exit costs		
on maturity of the product	€0.00	0.00%
None	€0.00	0.00%
if the transaction is unwound prior to maturity	€9,500.00	0.95%
Product costs	€2,500.00	0.25%
Service costs	€7,000.00	0.70%

A transaction can be unwound prior to the maturity date only if an agreement is reached between the two parties.

III. Total costs and impact of the costs on the return

At the closing of the transaction estimated total costs amount to \in 9,500.00 or 0.95% (of which service costs account for \in 7,000.00 or 0.70% and product costs for \in 2,500.00 or 0.25%), all of which are incurred on purchase of the product. This amount frequently does not have to be paid separately; it is factored into the terms and conditions of the transaction and therefore reduces the market value of the product accordingly.

0.00%		In year 2	In year 3	In year 4	In year 5	in case of unwinding *
	0.95%	0.00%	0.00%	0.00%	0.00%	-0.95%
-4.00%						
-6.00%						

* The transaction can be unwound prior to the maturity date only if an agreement is reached between the two parties.

This cost information provides an overview of the costs associated with the purchase of the product and follow-up costs. The information set out above represents costs which can be applicable for the specified product structure. Actual costs may vary depending on the structure of the individual contract concerned. Actual costs depend on the changes in market price, the customised maturity and the structure of the product. Any personal taxes that may be incurred, such as investment income tax or withholding tax, are not taken into account in this cost information.

Regarding I. Base data for the cost information

The cost information has been calculated as an example on the basis of the data shown in section I. The cost information is provided regardless of whether a deal is entered into or not.

Regarding II. Breakdown of cost items

This section shows a detailed breakdown of the cost items into entry costs, ongoing costs during the life of the transaction and any exit costs. The entry and exit costs are one-off costs, whereas the ongoing costs are incurred over the entire maturity and are shown as an annual rate. The cost items, including the percentages, have been calculated on the basis of the example notional amount. Actual costs depend on the individual structure of the product and the market conditions applicable at the time the contract is entered into. The product can be unwound prior to the maturity date only if an agreement is reached between the two parties. Depending on the market performance of the transaction, the customer may be required to pay an unwind price as a precondition for any early termination of the product. The unwind price is not determined solely on the basis of the theoretical value of the transaction and calculated on the unwind date on the basis of market data and/or standard market pricing models in conjunction with Deutsche Bank AG internal calculation methodologies which may include a further margin in return for the early unwind. The entry costs have therefore been used as the basis for assumptions about the costs in connection with an early termination of the product. No ongoing costs are incurred in relation to this product during its lifespan.

Each cost item has been assigned a code letter, which refers to relevant additional information on the type of cost and payment terms and conditions and are as follows:

- A Product costs: The bank's purchase costs which can comprise of the costs of creating the product and include, for example, the Bank's hedging and structuring costs as well as the trader spread.
- B Service costs: The bank's costs charged for the investment service(s) and/or ancillary services provided to the client and includes, for example, the sales spread.

Regarding OTC-derivatives, both product and service costs frequently do not have to be paid separately; they are factored into the terms and conditions of the transaction.

Regarding III. Impact of the costs on the return

The estimated total costs have been calculated on the basis of the cost items shown in section II and the assumed product maturity. The chart shows the distribution of the costs over the maturity period of the product. The information in the chart is presented on an annual basis starting from the beginning of the transaction. The costs are shown as percentages, based on the notional as mentioned in section II. The first year of the transaction includes the entry costs plus the ongoing costs for the first year, the subsequent years each include the ongoing costs. The final year includes the proportionate ongoing costs plus the exit costs on maturity. Each column in the chart shows both product and service costs.

Information in this cost document may deviate from cost information provided in other sales documents (i.e. sales prospectus, key investor information documents and key information documents). A reason might be that cost information in these documents also take into account service costs such as inducements, costs for the operation of an investment account etc. Furthermore and with respect to Directive 2014/65/EU ("MiFID 2 – Directive") beginning Jan. 3rd 2018 additional guidelines regarding cost disclosure on a product level may exist. Therefore product costs in this cost information may deviate from cost information given in sales documents due to differing cost methodologies.



This cost information provides an overview of the costs associated with the purchase of the product and follow-up costs. It is based on various assumptions and estimates. Please make sure that you also refer to the important explanatory notes in section IV.

I. Base data for the cost information	
Product	Two strike cap (client buys option, periodic premium payments)
Type of transaction / execution venue	OTC-derivatives / off exchange
Maturity / currency or currency pair	
Notional / Reference amount for the following cost details	€1,000,000.00

II. Breakdown of cost items

Entry costs	€19,000.00	1.90%
Product costs	€5,000.00	0.50%
Service costsB	€14,000.00	1.40%
Annual ongoing costs during the maturity	€0.00	0.00%
None	€0.00	0.00%
Exit costs		
on maturity of the product	€0.00	0.00%
None	€0.00	0.00%
if the transaction is unwound prior to maturity	€19,000.00	1.90%
Product costs	€5,000.00	0.50%
Service costs	€14,000.00	1.40%

A transaction can be unwound prior to the maturity date only if an agreement is reached between the two parties.

III. Total costs and impact of the costs on the return

At the closing of the transaction estimated total costs amount to $\leq 19,000.00$ or 1.90% (of which service costs account for $\leq 14,000.00$ or 1.40% and product costs for $\leq 5,000.00$ or 0.50%), all of which are incurred on purchase of the product. This amount frequently does not have to be paid separately; it is factored into the terms and conditions of the transaction and therefore reduces the market value of the product accordingly.

0.00%	In year 1	In year 2	In year 3	In year 4	In year 5	In year 6	In year 7	In year 8	In year 9	In year 10	in case of unwinding *
0.00%		0.00%	0.00%	0.00%	0.00%	0.00%	0.00%	0.00%	0.00%	0.00%	
-4.00%	-1.90%										-1.90%
-6.00%											

*The transaction can be unwound prior to the maturity date only if an agreement is reached between the two parties.

This cost information provides an overview of the costs associated with the purchase of the product and follow-up costs. The information set out above represents costs which can be applicable for the specified product structure. Actual costs may vary depending on the structure of the individual contract concerned. Actual costs depend on the changes in market price, the customised maturity and the structure of the product. Any personal taxes that may be incurred, such as investment income tax or withholding tax, are not taken into account in this cost information.

Regarding I. Base data for the cost information

The cost information has been calculated as an example on the basis of the data shown in section I. The cost information is provided regardless of whether a deal is entered into or not.

Regarding II. Breakdown of cost items

This section shows a detailed breakdown of the cost items into entry costs, ongoing costs during the life of the transaction and any exit costs. The entry and exit costs are one-off costs, whereas the ongoing costs are incurred over the entire maturity and are shown as an annual rate. The cost items, including the percentages, have been calculated on the basis of the example notional amount. Actual costs depend on the individual structure of the product and the market conditions applicable at the time the contract is entered into. The product can be unwound prior to the maturity date only if an agreement is reached between the two parties. Depending on the market performance of the transaction, the customer may be required to pay an unwind price as a precondition for any early termination of the product. The unwind price is not determined solely on the basis of the theoretical value of the transaction and calculated on the unwind date on the basis of market data and/or standard market pricing models in conjunction with Deutsche Bank AG internal calculation methodologies which may include a further margin in return for the early unwind. The entry costs have therefore been used as the basis for assumptions about the costs in connection with an early termination of the product. No ongoing costs are incurred in relation to this product during its lifespan.

Each cost item has been assigned a code letter, which refers to relevant additional information on the type of cost and payment terms and conditions and are as follows:

- A Product costs: The bank's purchase costs which can comprise of the costs of creating the product and include, for example, the Bank's hedging and structuring costs as well as the trader spread.
- B Service costs: The bank's costs charged for the investment service(s) and/or ancillary services provided to the client and includes, for example, the sales spread.

Regarding OTC-derivatives, both product and service costs frequently do not have to be paid separately; they are factored into the terms and conditions of the transaction.

Regarding III. Impact of the costs on the return

The estimated total costs have been calculated on the basis of the cost items shown in section II and the assumed product maturity. The chart shows the distribution of the costs over the maturity period of the product. The information in the chart is presented on an annual basis starting from the beginning of the transaction. The costs are shown as percentages, based on the notional as mentioned in section II. The first year of the transaction includes the entry costs plus the ongoing costs for the first year, the subsequent years each include the ongoing costs. The final year includes the proportionate ongoing costs plus the exit costs on maturity. Each column in the chart shows both product and service costs.

Information in this cost document may deviate from cost information provided in other sales documents (i.e. sales prospectus, key investor information documents and key information documents). A reason might be that cost information in these documents als o take into account service costs such as inducements, costs for the operation of an investment account etc. Furthermore and with respect to Directive 2014/65/EU ("MiFID 2 – Directive") beginning Jan. 3rd 2018 additional guidelines regarding cost disclosure on a product level may exist. Therefore product costs in this cost information may deviate from cost information given in sales documents due to differing cost methodologies.



This cost information provides an overview of the costs associated with the purchase of the product and follow-up costs. It is based on various assumptions and estimates. Please make sure that you also refer to the important explanatory notes in section IV.

I. Base data for the cost information	
Product	Interest rate collar (client buys interest rate cap and sells interest rate floor)
Type of transaction / execution venue	OTC-derivatives / off exchange
Maturity / currency or currency pair	
Notional / Reference amount for the following cost details	€1,000,000.00

II. Breakdown of cost items

Entry costs Product costs A Service costs B	€9,500.00 €2,500.00 €7,000.00	0.95% 0.25% 0.70%
Annual ongoing costs during the maturity None 	€0.00 €0.00	0.00% 0.00%
Exit costs		
on maturity of the product None 	€0.00 €0.00	0.00% 0.00%
if the transaction is unwound prior to maturity	€9,500.00	0.95%
Product costs	€2,500.00	0.25%
Service costsB	€7,000.00	0.70%

A transaction can be unwound prior to the maturity date only if an agreement is reached between the two parties.

III. Total costs and impact of the costs on the return

At the closing of the transaction estimated total costs amount to \in 9,500.00 or 0.95% (of which service costs account for \in 7,000.00 or 0.70% and product costs for \in 2,500.00 or 0.25%), all of which are incurred on purchase of the product. This amount frequently does not have to be paid separately; it is factored into the terms and conditions of the transaction and therefore reduces the market value of the product accordingly.

0.00%		In year 2	In year 3	In year 4	In year 5	in case of unwinding *
	0.95%	0.00%	0.00%	0.00%	0.00%	-0.95%
-4.00%						
-6.00%						

* The transaction can be unwound prior to the maturity date only if an agreement is reached between the two parties.

This cost information provides an overview of the costs associated with the purchase of the product and follow-up costs. The information set out above represents costs which can be applicable for the specified product structure. Actual costs may vary depending on the structure of the individual contract concerned. Actual costs depend on the changes in market price, the customised maturity and the structure of the product. Any personal taxes that may be incurred, such as investment income tax or withholding tax, are not taken into account in this cost information.

Regarding I. Base data for the cost information

The cost information has been calculated as an example on the basis of the data shown in section I. The cost information is provided regardless of whether a deal is entered into or not.

Regarding II. Breakdown of cost items

This section shows a detailed breakdown of the cost items into entry costs, ongoing costs during the life of the transaction and any exit costs. The entry and exit costs are one-off costs, whereas the ongoing costs are incurred over the entire maturity and are shown as an annual rate. The cost items, including the percentages, have been calculated on the basis of the example notional amount. Actual costs depend on the individual structure of the product and the market conditions applicable at the time the contract is entered into. The product can be unwound prior to the maturity date only if an agreement is reached between the two parties. Depending on the market performance of the transaction, the customer may be required to pay an unwind price as a precondition for any early termination of the product. The unwind price is not determined solely on the basis of the theoretical value of the transaction and calculated on the unwind date on the basis of market data and/or standard market pricing models in conjunction with Deutsche Bank AG internal calculation methodologies which may include a further margin in return for the early unwind. The entry costs have therefore been used as the basis for assumptions about the costs in connection with an early termination of the product. No ongoing costs are incurred in relation to this product during its lifespan.

Each cost item has been assigned a code letter, which refers to relevant additional information on the type of cost and payment terms and conditions and are as follows:

- A Product costs: The bank's purchase costs which can comprise of the costs of creating the product and include, for example, the Bank's hedging and structuring costs as well as the trader spread.
- B Service costs: The bank's costs charged for the investment service(s) and/or ancillary services provided to the client and includes, for example, the sales spread.

Regarding OTC-derivatives, both product and service costs frequently do not have to be paid separately; they are factored into the terms and conditions of the transaction.

Regarding III. Impact of the costs on the return

The estimated total costs have been calculated on the basis of the cost items shown in section II and the assumed product maturity. The chart shows the distribution of the costs over the maturity period of the product. The information in the chart is presented on an annual basis starting from the beginning of the transaction. The costs are shown as percentages, based on the notional as mentioned in section II. The first year of the transaction includes the entry costs plus the ongoing costs for the first year, the subsequent years each include the ongoing costs. The final year includes the proportionate ongoing costs plus the exit costs on maturity. Each column in the chart shows both product and service costs.

Information in this cost document may deviate from cost information provided in other sales documents (i.e. sales prospectus, key investor information documents and key information documents). A reason might be that cost information in these documents also take into account service costs such as inducements, costs for the operation of an investment account etc. Furthermore and with respect to Directive 2014/65/EU ("MiFID 2 – Directive") beginning Jan. 3rd 2018 additional guidelines regarding cost disclosure on a product level may exist. Therefore product costs in this cost information may deviate from cost information given in sales documents due to differing cost methodologies.



This cost information provides an overview of the costs associated with the purchase of the product and follow-up costs. It is based on various assumptions and estimates. Please make sure that you also refer to the important explanatory notes in section IV.

I. Base data for the cost information	
Product	Interest rate collar (client buys interest rate cap and sells interest rate floor)
Type of transaction / execution venue	OTC-derivatives / off exchange
Maturity / currency or currency pair	
Notional / Reference amount for the following cost details	€1,000,000.00

II. Breakdown of cost items

Entry costs Product costs Service costs B	€19,000.00 €5,000.00 €14,000.00	1.90% 0.50% 1.40%
Annual ongoing costs during the maturity None 	€0.00 €0.00	0.00% 0.00%
Exit costs		
on maturity of the product ■ None	€0.00 €0.00	0.00% 0.00%
if the transaction is unwound prior to maturity	€19,000.00	1.90%
Product costs	€5,000.00	0.50%
Service costs	€14,000.00	1.40%

A transaction can be unwound prior to the maturity date only if an agreement is reached between the two parties.

III. Total costs and impact of the costs on the return

At the closing of the transaction estimated total costs amount to $\leq 19,000.00$ or 1.90% (of which service costs account for $\leq 14,000.00$ or 1.40% and product costs for $\leq 5,000.00$ or 0.50%), all of which are incurred on purchase of the product. This amount frequently does not have to be paid separately; it is factored into the terms and conditions of the transaction and therefore reduces the market value of the product accordingly.

0.00%	In year 1	In year 2	In year 3	In year 4	In year 5	In year 6	In year 7	In year 8	In year 9	In year 10	in case of unwinding *
0.00%		0.00%	0.00%	0.00%	0.00%	0.00%	0.00%	0.00%	0.00%	0.00%	
-2.00%	-1.90%										-1.90%
-6.00%											

*The transaction can be unwound prior to the maturity date only if an agreement is reached between the two parties.

This cost information provides an overview of the costs associated with the purchase of the product and follow-up costs. The information set out above represents costs which can be applicable for the specified product structure. Actual costs may vary depending on the structure of the individual contract concerned. Actual costs depend on the changes in market price, the customised maturity and the structure of the product. Any personal taxes that may be incurred, such as investment income tax or withholding tax, are not taken into account in this cost information.

Regarding I. Base data for the cost information

The cost information has been calculated as an example on the basis of the data shown in section I. The cost information is provided regardless of whether a deal is entered into or not.

Regarding II. Breakdown of cost items

This section shows a detailed breakdown of the cost items into entry costs, ongoing costs during the life of the transaction and any exit costs. The entry and exit costs are one-off costs, whereas the ongoing costs are incurred over the entire maturity and are shown as an annual rate. The cost items, including the percentages, have been calculated on the basis of the example notional amount. Actual costs depend on the individual structure of the product and the market conditions applicable at the time the contract is entered into. The product can be unwound prior to the maturity date only if an agreement is reached between the two parties. Depending on the market performance of the transaction, the customer may be required to pay an unwind price as a precondition for any early termination of the product. The unwind price is not determined solely on the basis of the theoretical value of the transaction and calculated on the unwind date on the basis of market data and/or standard market pricing models in conjunction with Deutsche Bank AG internal calculation methodologies which may include a further margin in return for the early unwind. The entry costs have therefore been used as the basis for assumptions about the costs in connection with an early termination of the product. No ongoing costs are incurred in relation to this product during its lifespan.

Each cost item has been assigned a code letter, which refers to relevant additional information on the type of cost and payment terms and conditions and are as follows:

- A Product costs: The bank's purchase costs which can comprise of the costs of creating the product and include, for example, the Bank's hedging and structuring costs as well as the trader spread.
- B Service costs: The bank's costs charged for the investment service(s) and/or ancillary services provided to the client and includes, for example, the sales spread.

Regarding OTC-derivatives, both product and service costs frequently do not have to be paid separately; they are factored into the terms and conditions of the transaction.

Regarding III. Impact of the costs on the return

The estimated total costs have been calculated on the basis of the cost items shown in section II and the assumed product maturity. The chart shows the distribution of the costs over the maturity period of the product. The information in the chart is presented on an annual basis starting from the beginning of the transaction. The costs are shown as percentages, based on the notional as mentioned in section II. The first year of the transaction includes the entry costs plus the ongoing costs for the first year, the subsequent years each include the ongoing costs. The final year includes the proportionate ongoing costs plus the exit costs on maturity. Each column in the chart shows both product and service costs.

Information in this cost document may deviate from cost information provided in other sales documents (i.e. sales prospectus, key investor information documents and key information documents). A reason might be that cost information in these documents als o take into account service costs such as inducements, costs for the operation of an investment account etc. Furthermore and with respect to Directive 2014/65/EU ("MiFID 2 – Directive") beginning Jan. 3rd 2018 additional guidelines regarding cost disclosure on a product level may exist. Therefore product costs in this cost information may deviate from cost information given in sales documents due to differing cost methodologies.



This cost information provides an overview of the costs associated with the purchase of the product and follow-up costs. It is based on various assumptions and estimates. Please make sure that you also refer to the important explanatory notes in section IV.

I. Base data for the cost information	
Product	Interest rate collar (client buys interest rate cap and sells interest rate floor)
Type of transaction / execution venue	OTC-derivatives / off exchange
Maturity / currency or currency pair	
Notional / Reference amount for the following cost details	€1,000,000.00

II. Breakdown of cost items

Entry costs Product costs A Service costs B	€9,500.00 €2,500.00 €7,000.00	0.95% 0.25% 0.70%
Annual ongoing costs during the maturity None 	€0.00 €0.00	0.00% 0.00%
Exit costs		
on maturity of the product None 	€0.00 €0.00	0.00% 0.00%
if the transaction is unwound prior to maturity	€9,500.00	0.95%
Product costs	€2,500.00	0.25%
Service costsB	€7,000.00	0.70%

A transaction can be unwound prior to the maturity date only if an agreement is reached between the two parties.

III. Total costs and impact of the costs on the return

At the closing of the transaction estimated total costs amount to \in 9,500.00 or 0.95% (of which service costs account for \in 7,000.00 or 0.70% and product costs for \in 2,500.00 or 0.25%), all of which are incurred on purchase of the product. This amount frequently does not have to be paid separately; it is factored into the terms and conditions of the transaction and therefore reduces the market value of the product accordingly.

0.00%		In year 2	In year 3	In year 4	In year 5	in case of unwinding *
	0.95%	0.00%	0.00%	0.00%	0.00%	-0.95%
-4.00%						
-6.00%						

* The transaction can be unwound prior to the maturity date only if an agreement is reached between the two parties.

This cost information provides an overview of the costs associated with the purchase of the product and follow-up costs. The information set out above represents costs which can be applicable for the specified product structure. Actual costs may vary depending on the structure of the individual contract concerned. Actual costs depend on the changes in market price, the customised maturity and the structure of the product. Any personal taxes that may be incurred, such as investment income tax or withholding tax, are not taken into account in this cost information.

Regarding I. Base data for the cost information

The cost information has been calculated as an example on the basis of the data shown in section I. The cost information is provided regardless of whether a deal is entered into or not.

Regarding II. Breakdown of cost items

This section shows a detailed breakdown of the cost items into entry costs, ongoing costs during the life of the transaction and any exit costs. The entry and exit costs are one-off costs, whereas the ongoing costs are incurred over the entire maturity and are shown as an annual rate. The cost items, including the percentages, have been calculated on the basis of the example notional amount. Actual costs depend on the individual structure of the product and the market conditions applicable at the time the contract is entered into. The product can be unwound prior to the maturity date only if an agreement is reached between the two parties. Depending on the market performance of the transaction, the customer may be required to pay an unwind price as a precondition for any early termination of the product. The unwind price is not determined solely on the basis of the theoretical value of the transaction and calculated on the unwind date on the basis of market data and/or standard market pricing models in conjunction with Deutsche Bank AG internal calculation methodologies which may include a further margin in return for the early unwind. The entry costs have therefore been used as the basis for assumptions about the costs in connection with an early termination of the product. No ongoing costs are incurred in relation to this product during its lifespan.

Each cost item has been assigned a code letter, which refers to relevant additional information on the type of cost and payment terms and conditions and are as follows:

- A Product costs: The bank's purchase costs which can comprise of the costs of creating the product and include, for example, the Bank's hedging and structuring costs as well as the trader spread.
- B Service costs: The bank's costs charged for the investment service(s) and/or ancillary services provided to the client and includes, for example, the sales spread.

Regarding OTC-derivatives, both product and service costs frequently do not have to be paid separately; they are factored into the terms and conditions of the transaction.

Regarding III. Impact of the costs on the return

The estimated total costs have been calculated on the basis of the cost items shown in section II and the assumed product maturity. The chart shows the distribution of the costs over the maturity period of the product. The information in the chart is presented on an annual basis starting from the beginning of the transaction. The costs are shown as percentages, based on the notional as mentioned in section II. The first year of the transaction includes the entry costs plus the ongoing costs for the first year, the subsequent years each include the ongoing costs. The final year includes the proportionate ongoing costs plus the exit costs on maturity. Each column in the chart shows both product and service costs.

Information in this cost document may deviate from cost information provided in other sales documents (i.e. sales prospectus, key investor information documents and key information documents). A reason might be that cost information in these documents also take into account service costs such as inducements, costs for the operation of an investment account etc. Furthermore and with respect to Directive 2014/65/EU ("MiFID 2 – Directive") beginning Jan. 3rd 2018 additional guidelines regarding cost disclosure on a product level may exist. Therefore product costs in this cost information may deviate from cost information given in sales documents due to differing cost methodologies.



This cost information provides an overview of the costs associated with the purchase of the product and follow-up costs. It is based on various assumptions and estimates. Please make sure that you also refer to the important explanatory notes in section IV.

I. Base data for the cost information	
Product	Interest rate collar (client buys interest rate cap and sells interest rate floor)
Type of transaction / execution venue	OTC-derivatives / off exchange
Maturity / currency or currency pair	
Notional / Reference amount for the following cost details	€1,000,000.00

II. Breakdown of cost items

Entry costs	€19,000.00	1.90%
Product costs	€5,000.00	0.50%
Service costs B	€14,000.00	1.40%
Annual ongoing costs during the maturity	€0.00	0.00%
None	€0.00	0.00%
Exit costs		
on maturity of the product	€0.00	0.00%
None	€0.00	0.00%
if the transaction is unwound prior to maturity	€19,000.00	1.90%
Product costs	€5,000.00	0.50%
Service costsB	€14,000.00	1.40%

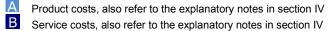
A transaction can be unwound prior to the maturity date only if an agreement is reached between the two parties.

III. Total costs and impact of the costs on the return

At the closing of the transaction estimated total costs amount to $\leq 19,000.00$ or 1.90% (of which service costs account for $\leq 14,000.00$ or 1.40% and product costs for $\leq 5,000.00$ or 0.50%), all of which are incurred on purchase of the product. This amount frequently does not have to be paid separately; it is factored into the terms and conditions of the transaction and therefore reduces the market value of the product accordingly.

0.00%	In year 1	In year 2	In year 3	In year 4	In year 5	In year 6	In year 7	In year 8	In year 9	In year 10	in case of unwinding *
-2.00%		0.00%	0.00%	0.00%	0.00%	0.00%	0.00%	0.00%	0.00%	0.00%	
-4.00%	-1.90%										-1.90%
-6.00%											

*The transaction can be unwound prior to the maturity date only if an agreement is reached between the two parties.



This cost information provides an overview of the costs associated with the purchase of the product and follow-up costs. The information set out above represents costs which can be applicable for the specified product structure. Actual costs may vary depending on the structure of the individual contract concerned. Actual costs depend on the changes in market price, the customised maturity and the structure of the product. Any personal taxes that may be incurred, such as investment income tax or withholding tax, are not taken into account in this cost information.

Regarding I. Base data for the cost information

The cost information has been calculated as an example on the basis of the data shown in section I. The cost information is provided regardless of whether a deal is entered into or not.

Regarding II. Breakdown of cost items

This section shows a detailed breakdown of the cost items into entry costs, ongoing costs during the life of the transaction and any exit costs. The entry and exit costs are one-off costs, whereas the ongoing costs are incurred over the entire maturity and are shown as an annual rate. The cost items, including the percentages, have been calculated on the basis of the example notional amount. Actual costs depend on the individual structure of the product and the market conditions applicable at the time the contract is entered into. The product can be unwound prior to the maturity date only if an agreement is reached between the two parties. Depending on the market performance of the transaction, the customer may be required to pay an unwind price as a precondition for any early termination of the product. The unwind price is not determined solely on the basis of the theoretical value of the transaction and calculated on the unwind date on the basis of market data and/or standard market pricing models in conjunction with Deutsche Bank AG internal calculation methodologies which may include a further margin in return for the early unwind. The entry costs have therefore been used as the basis for assumptions about the costs in connection with an early termination of the product. No ongoing costs are incurred in relation to this product during its lifespan.

Each cost item has been assigned a code letter, which refers to relevant additional information on the type of cost and payment terms and conditions and are as follows:

- A Product costs: The bank's purchase costs which can comprise of the costs of creating the product and include, for example, the Bank's hedging and structuring costs as well as the trader spread.
- B Service costs: The bank's costs charged for the investment service(s) and/or ancillary services provided to the client and includes, for example, the sales spread.

Regarding OTC-derivatives, both product and service costs frequently do not have to be paid separately; they are factored into the terms and conditions of the transaction.

Regarding III. Impact of the costs on the return

The estimated total costs have been calculated on the basis of the cost items shown in section II and the assumed product maturity. The chart shows the distribution of the costs over the maturity period of the product. The information in the chart is presented on an annual basis starting from the beginning of the transaction. The costs are shown as percentages, based on the notional as mentioned in section II. The first year of the transaction includes the entry costs plus the ongoing costs for the first year, the subsequent years each include the ongoing costs. The final year includes the proportionate ongoing costs plus the exit costs on maturity. Each column in the chart shows both product and service costs.

Information in this cost document may deviate from cost information provided in other sales documents (i.e. sales prospectus, key investor information documents and key information documents). A reason might be that cost information in these documents also take into account service costs such as inducements, costs for the operation of an investment account etc. Furthermore and with respect to Directive 2014/65/EU ("MiFID 2 – Directive") beginning Jan. 3rd 2018 additional guidelines regarding cost disclosure on a product level may exist. Therefore product costs in this cost information may deviate from cost information given in sales documents due to differing cost methodologies.

This cost information provides an overview of the costs associated with the purchase of the product and follow-up costs. It is based on various assumptions and estimates. Please make sure that you also refer to the important explanatory notes in section IV.

I. Base data for the cost information

Product	Interest rate collar (client buys interest rate cap and sells in	nterest rate floor, period premium payments)
Type of transaction / executio	n venue	OTC-derivatives / off exchange
Maturity / currency or currency	y pair	
Notional / Reference amount	for the following cost details	€1,000,000.00

II. Breakdown of cost items

Product costs	€9,500.00 €2,500.00	0.95% 0.25%
Service costsB	€7,000.00	0.70%
Annual ongoing costs during the maturity None 	€0.00 €0.00	0.00% 0.00%
Exit costs		
on maturity of the product ■ None	€0.00 €0.00	0.00% 0.00%
if the transaction is unwound prior to maturity	€9,500.00	0.95%
Product costs	€2,500.00	0.25%
Service costsB	€7,000.00	0.70%

A transaction can be unwound prior to the maturity date only if an agreement is reached between the two parties.

III. Total costs and impact of the costs on the return

At the closing of the transaction estimated total costs amount to \in 9,500.00 or 0.95% (of which service costs account for \in 7,000.00 or 0.70% and product costs for \in 2,500.00 or 0.25%), all of which are incurred on purchase of the product. This amount frequently does not have to be paid separately; it is factored into the terms and conditions of the transaction and therefore reduces the market value of the product accordingly.

0.00%		In year 2	In year 3	In year 4	In year 5	in case of unwinding *
	0.95%_	0.00%		0.00%	0.00%	-0.95%
-4.00%						
-6.00%						

* The transaction can be unwound prior to the maturity date only if an agreement is reached between the two parties.

This cost information provides an overview of the costs associated with the purchase of the product and follow-up costs. The information set out above represents costs which can be applicable for the specified product structure. Actual costs may vary depending on the structure of the individual contract concerned. Actual costs depend on the changes in market price, the customised maturity and the structure of the product. Any personal taxes that may be incurred, such as investment income tax or withholding tax, are not taken into account in this cost information.

Regarding I. Base data for the cost information

The cost information has been calculated as an example on the basis of the data shown in section I. The cost information is provided regardless of whether a deal is entered into or not.

Regarding II. Breakdown of cost items

This section shows a detailed breakdown of the cost items into entry costs, ongoing costs during the life of the transaction and any exit costs. The entry and exit costs are one-off costs, whereas the ongoing costs are incurred over the entire maturity and are shown as an annual rate. The cost items, including the percentages, have been calculated on the basis of the example notional amount. Actual costs depend on the individual structure of the product and the market conditions applicable at the time the contract is entered into. The product can be unwound prior to the maturity date only if an agreement is reached between the two parties. Depending on the market performance of the transaction, the customer may be required to pay an unwind price as a precondition for any early termination of the product. The unwind price is not determined solely on the basis of the theoretical value of the transaction and calculated on the unwind date on the basis of market data and/or standard market pricing models in conjunction with Deutsche Bank AG internal calculation methodologies which may include a further margin in return for the early unwind. The entry costs have therefore been used as the basis for assumptions about the costs in connection with an early termination of the product. No ongoing costs are incurred in relation to this product during its lifespan.

Each cost item has been assigned a code letter, which refers to relevant additional information on the type of cost and payment terms and conditions and are as follows:

- A Product costs: The bank's purchase costs which can comprise of the costs of creating the product and include, for example, the Bank's hedging and structuring costs as well as the trader spread.
- B Service costs: The bank's costs charged for the investment service(s) and/or ancillary services provided to the client and includes, for example, the sales spread.

Regarding OTC-derivatives, both product and service costs frequently do not have to be paid separately; they are factored into the terms and conditions of the transaction.

Regarding III. Impact of the costs on the return

The estimated total costs have been calculated on the basis of the cost items shown in section II and the assumed product maturity. The chart shows the distribution of the costs over the maturity period of the product. The information in the chart is presented on an annual basis starting from the beginning of the transaction. The costs are shown as percentages, based on the notional as mentioned in section II. The first year of the transaction includes the entry costs plus the ongoing costs for the first year, the subsequent years each include the ongoing costs. The final year includes the proportionate ongoing costs plus the exit costs on maturity. Each column in the chart shows both product and service costs.

Information in this cost document may deviate from cost information provided in other sales documents (i.e. sales prospectus, key investor information documents and key information documents). A reason might be that cost information in these documents also take into account service costs such as inducements, costs for the operation of an investment account etc. Furthermore and with respect to Directive 2014/65/EU ("MiFID 2 – Directive") beginning Jan. 3rd 2018 additional guidelines regarding cost disclosure on a product level may exist. Therefore product costs in this cost information may deviate from cost information given in sales documents due to differing cost methodologies.



This cost information provides an overview of the costs associated with the purchase of the product and follow-up costs. It is based on various assumptions and estimates. Please make sure that you also refer to the important explanatory notes in section IV.

I. Base data for the cost information

Product	Interest rate collar (client buys interest rate cap and sells inter	est rate floor, period premium payments)
Type of transaction / execution	n venue	OTC-derivatives / off exchange
Maturity / currency or currency	y pair	10 years / EUR
Notional / Reference amount f	for the following cost details	€1,000,000.00

II. Breakdown of cost items

Product costs	€19,000.00 €5,000.00	1.90% 0.50%
Service costsB	€14,000.00	1.40%
Annual ongoing costs during the maturity None 	€0.00 €0.00	0.00% 0.00%
Exit costs		
on maturity of the product None 	€0.00 €0.00	0.00% 0.00%
if the transaction is unwound prior to maturity	€19,000.00	1.90%
Product costs	€5,000.00	0.50%
Service costsB	€14,000.00	1.40%


A transaction can be unwound prior to the maturity date only if an agreement is reached between the two parties.

III. Total costs and impact of the costs on the return

At the closing of the transaction estimated total costs amount to $\leq 19,000.00$ or 1.90% (of which service costs account for $\leq 14,000.00$ or 1.40% and product costs for $\leq 5,000.00$ or 0.50%), all of which are incurred on purchase of the product. This amount frequently does not have to be paid separately; it is factored into the terms and conditions of the transaction and therefore reduces the market value of the product accordingly.

0.00%	In year 1	In year 2	In year 3	In year 4	In year 5	In year 6	In year 7	In year 8	In year 9	In year 10	in case of unwinding *
0.00%		0.00%	0.00%	0.00%	0.00%	0.00%	0.00%	0.00%	0.00%	0.00%	
-4.00%	-1.90%										-1.90%
-6.00%											

*The transaction can be unwound prior to the maturity date only if an agreement is reached between the two parties.



This cost information provides an overview of the costs associated with the purchase of the product and follow-up costs. The information set out above represents costs which can be applicable for the specified product structure. Actual costs may vary depending on the structure of the individual contract concerned. Actual costs depend on the changes in market price, the customised maturity and the structure of the product. Any personal taxes that may be incurred, such as investment income tax or withholding tax, are not taken into account in this cost information.

Regarding I. Base data for the cost information

The cost information has been calculated as an example on the basis of the data shown in section I. The cost information is provided regardless of whether a deal is entered into or not.

Regarding II. Breakdown of cost items

This section shows a detailed breakdown of the cost items into entry costs, ongoing costs during the life of the transaction and any exit costs. The entry and exit costs are one-off costs, whereas the ongoing costs are incurred over the entire maturity and are shown as an annual rate. The cost items, including the percentages, have been calculated on the basis of the example notional amount. Actual costs depend on the individual structure of the product and the market conditions applicable at the time the contract is entered into. The product can be unwound prior to the maturity date only if an agreement is reached between the two parties. Depending on the market performance of the transaction, the customer may be required to pay an unwind price as a precondition for any early termination of the product. The unwind price is not determined solely on the basis of the theoretical value of the transaction and calculated on the unwind date on the basis of market data and/or standard market pricing models in conjunction with Deutsche Bank AG internal calculation methodologies which may include a further margin in return for the early unwind. The entry costs have therefore been used as the basis for assumptions about the costs in connection with an early termination of the product. No ongoing costs are incurred in relation to this product during its lifespan.

Each cost item has been assigned a code letter, which refers to relevant additional information on the type of cost and payment terms and conditions and are as follows:

- A Product costs: The bank's purchase costs which can comprise of the costs of creating the product and include, for example, the Bank's hedging and structuring costs as well as the trader spread.
- B Service costs: The bank's costs charged for the investment service(s) and/or ancillary services provided to the client and includes, for example, the sales spread.

Regarding OTC-derivatives, both product and service costs frequently do not have to be paid separately; they are factored into the terms and conditions of the transaction.

Regarding III. Impact of the costs on the return

The estimated total costs have been calculated on the basis of the cost items shown in section II and the assumed product maturity. The chart shows the distribution of the costs over the maturity period of the product. The information in the chart is presented on an annual basis starting from the beginning of the transaction. The costs are shown as percentages, based on the notional as mentioned in section II. The first year of the transaction includes the entry costs plus the ongoing costs for the first year, the subsequent years each include the ongoing costs. The final year includes the proportionate ongoing costs plus the exit costs on maturity. Each column in the chart shows both product and service costs.

Information in this cost document may deviate from cost information provided in other sales documents (i.e. sales prospectus, key investor information documents and key information documents). A reason might be that cost information in these documents also take into account service costs such as inducements, costs for the operation of an investment account etc. Furthermore and with respect to Directive 2014/65/EU ("MiFID 2 – Directive") beginning Jan. 3rd 2018 additional guidelines regarding cost disclosure on a product level may exist. Therefore product costs in this cost information may deviate from cost information given in sales documents due to differing cost methodologies.



This cost information provides an overview of the costs associated with the purchase of the product and follow-up costs. It is based on various assumptions and estimates. Please make sure that you also refer to the important explanatory notes in section IV.

I. Base data for the cost information		
Product		
Type of transaction / execution venue Maturity / currency or currency pair	-	
Notional / Reference amount for the following cost details	-	

II. Breakdown of cost items

Entry costs Product costs Service costs B	€9,500.00 €2,500.00 €7,000.00	0.95% 0.25% 0.70%
Annual ongoing costs during the maturity None 	€0.00 €0.00	0.00% 0.00%
Exit costs		
on maturity of the product None 	€0.00 €0.00	0.00% 0.00%
if the transaction is unwound prior to maturity	€9,500.00	0.95%
Product costs	€2,500.00	0.25%
Service costsB	€7,000.00	0.70%

A transaction can be unwound prior to the maturity date only if an agreement is reached between the two parties.

III. Total costs and impact of the costs on the return

At the closing of the transaction estimated total costs amount to \in 9,500.00 or 0.95% (of which service costs account for \in 7,000.00 or 0.70% and product costs for \in 2,500.00 or 0.25%), all of which are incurred on purchase of the product. This amount frequently does not have to be paid separately; it is factored into the terms and conditions of the transaction and therefore reduces the market value of the product accordingly.

0.00%	In year 2	In year 3	In year 4	In year 5	in case of unwinding *
0.00% -2.00%	0.00%	0.00%	0.00%	0.00%	-0.95%
-4.00%					
-6.00%					

* The transaction can be unwound prior to the maturity date only if an agreement is reached between the two parties.

This cost information provides an overview of the costs associated with the purchase of the product and follow-up costs. The information set out above represents costs which can be applicable for the specified product structure. Actual costs may vary depending on the structure of the individual contract concerned. Actual costs depend on the changes in market price, the customised maturity and the structure of the product. Any personal taxes that may be incurred, such as investment income tax or withholding tax, are not taken into account in this cost information.

Regarding I. Base data for the cost information

The cost information has been calculated as an example on the basis of the data shown in section I. The cost information is provided regardless of whether a deal is entered into or not.

Regarding II. Breakdown of cost items

This section shows a detailed breakdown of the cost items into entry costs, ongoing costs during the life of the transaction and any exit costs. The entry and exit costs are one-off costs, whereas the ongoing costs are incurred over the entire maturity and are shown as an annual rate. The cost items, including the percentages, have been calculated on the basis of the example notional amount. Actual costs depend on the individual structure of the product and the market conditions applicable at the time the contract is entered into. The product can be unwound prior to the maturity date only if an agreement is reached between the two parties. Depending on the market performance of the transaction, the customer may be required to pay an unwind price as a precondition for any early termination of the product. The unwind price is not determined solely on the basis of the theoretical value of the transaction and calculated on the unwind date on the basis of market data and/or standard market pricing models in conjunction with Deutsche Bank AG internal calculation methodologies which may include a further margin in return for the early unwind. The entry costs have therefore been used as the basis for assumptions about the costs in connection with an early termination of the product. No ongoing costs are incurred in relation to this product during its lifespan.

Each cost item has been assigned a code letter, which refers to relevant additional information on the type of cost and payment terms and conditions and are as follows:

- A Product costs: The bank's purchase costs which can comprise of the costs of creating the product and include, for example, the Bank's hedging and structuring costs as well as the trader spread.
- B Service costs: The bank's costs charged for the investment service(s) and/or ancillary services provided to the client and includes, for example, the sales spread.

Regarding OTC-derivatives, both product and service costs frequently do not have to be paid separately; they are factored into the terms and conditions of the transaction.

Regarding III. Impact of the costs on the return

The estimated total costs have been calculated on the basis of the cost items shown in section II and the assumed product maturity. The chart shows the distribution of the costs over the maturity period of the product. The information in the chart is presented on an annual basis starting from the beginning of the transaction. The costs are shown as percentages, based on the notional as mentioned in section II. The first year of the transaction includes the entry costs plus the ongoing costs for the first year, the subsequent years each include the ongoing costs. The final year includes the proportionate ongoing costs plus the exit costs on maturity. Each column in the chart shows both product and service costs.

Information in this cost document may deviate from cost information provided in other sales documents (i.e. sales prospectus, key investor information documents and key information documents). A reason might be that cost information in these documents also take into account service costs such as inducements, costs for the operation of an investment account etc. Furthermore and with respect to Directive 2014/65/EU ("MiFID 2 – Directive") beginning Jan. 3rd 2018 additional guidelines regarding cost disclosure on a product level may exist. Therefore product costs in this cost information may deviate from cost information given in sales documents due to differing cost methodologies.



This cost information provides an overview of the costs associated with the purchase of the product and follow-up costs. It is based on various assumptions and estimates. Please make sure that you also refer to the important explanatory notes in section IV.

I. Base data for the cost information	
Product	Interest rate floor (client buys option)
Type of transaction / execution venue	OTC-derivatives / off exchange
Maturity / currency or currency pair	
Notional / Reference amount for the following cost details	€1,000,000.00

II. Breakdown of cost items

Entry costs	€19,000.00	1.90%
Product costs	€5,000.00	0.50%
Service costsB	€14,000.00	1.40%
Annual ongoing costs during the maturity	€0.00	0.00%
None	€0.00	0.00%
Exit costs		
on maturity of the product	€0.00	0.00%
None	€0.00	0.00%
if the transaction is unwound prior to maturity	€19,000.00	1.90%
Product costs	€5,000.00	0.50%
Service costs	€14,000.00	1.40%

A transaction can be unwound prior to the maturity date only if an agreement is reached between the two parties.

III. Total costs and impact of the costs on the return

At the closing of the transaction estimated total costs amount to $\leq 19,000.00$ or 1.90% (of which service costs account for $\leq 14,000.00$ or 1.40% and product costs for $\leq 5,000.00$ or 0.50%), all of which are incurred on purchase of the product. This amount frequently does not have to be paid separately; it is factored into the terms and conditions of the transaction and therefore reduces the market value of the product accordingly.

0.00%	In year 1	In year 2	In year 3	In year 4	In year 5	In year 6	In year 7	In year 8	In year 9	In year 10	in case of unwinding *
0.00%		0.00%	0.00%	0.00%	0.00%	0.00%	0.00%	0.00%	0.00%	0.00%	
-2.00%	-1.90%										-1.90%
-6.00%											

*The transaction can be unwound prior to the maturity date only if an agreement is reached between the two parties.

This cost information provides an overview of the costs associated with the purchase of the product and follow-up costs. The information set out above represents costs which can be applicable for the specified product structure. Actual costs may vary depending on the structure of the individual contract concerned. Actual costs depend on the changes in market price, the customised maturity and the structure of the product. Any personal taxes that may be incurred, such as investment income tax or withholding tax, are not taken into account in this cost information.

Regarding I. Base data for the cost information

The cost information has been calculated as an example on the basis of the data shown in section I. The cost information is provided regardless of whether a deal is entered into or not.

Regarding II. Breakdown of cost items

This section shows a detailed breakdown of the cost items into entry costs, ongoing costs during the life of the transaction and any exit costs. The entry and exit costs are one-off costs, whereas the ongoing costs are incurred over the entire maturity and are shown as an annual rate. The cost items, including the percentages, have been calculated on the basis of the example notional amount. Actual costs depend on the individual structure of the product and the market conditions applicable at the time the contract is entered into. The product can be unwound prior to the maturity date only if an agreement is reached between the two parties. Depending on the market performance of the transaction, the customer may be required to pay an unwind price as a precondition for any early termination of the product. The unwind price is not determined solely on the basis of the theoretical value of the transaction and calculated on the unwind date on the basis of market data and/or standard market pricing models in conjunction with Deutsche Bank AG internal calculation methodologies which may include a further margin in return for the early unwind. The entry costs have therefore been used as the basis for assumptions about the costs in connection with an early termination of the product. No ongoing costs are incurred in relation to this product during its lifespan.

Each cost item has been assigned a code letter, which refers to relevant additional information on the type of cost and payment terms and conditions and are as follows:

- A Product costs: The bank's purchase costs which can comprise of the costs of creating the product and include, for example, the Bank's hedging and structuring costs as well as the trader spread.
- B Service costs: The bank's costs charged for the investment service(s) and/or ancillary services provided to the client and includes, for example, the sales spread.

Regarding OTC-derivatives, both product and service costs frequently do not have to be paid separately; they are factored into the terms and conditions of the transaction.

Regarding III. Impact of the costs on the return

The estimated total costs have been calculated on the basis of the cost items shown in section II and the assumed product maturity. The chart shows the distribution of the costs over the maturity period of the product. The information in the chart is presented on an annual basis starting from the beginning of the transaction. The costs are shown as percentages, based on the notional as mentioned in section II. The first year of the transaction includes the entry costs plus the ongoing costs for the first year, the subsequent years each include the ongoing costs. The final year includes the proportionate ongoing costs plus the exit costs on maturity. Each column in the chart shows both product and service costs.

Information in this cost document may deviate from cost information provided in other sales documents (i.e. sales prospectus, key investor information documents and key information documents). A reason might be that cost information in these documents als o take into account service costs such as inducements, costs for the operation of an investment account etc. Furthermore and with respect to Directive 2014/65/EU ("MiFID 2 – Directive") beginning Jan. 3rd 2018 additional guidelines regarding cost disclosure on a product level may exist. Therefore product costs in this cost information may deviate from cost information given in sales documents due to differing cost methodologies.



This cost information provides an overview of the costs associated with the purchase of the product and follow-up costs. It is based on various assumptions and estimates. Please make sure that you also refer to the important explanatory notes in section IV.

I. Base data for the cost information	
	Interest rate floor (client buys option, period premium payments)
Maturity / currency or currency pair	
II. Drockdown of cost itomo	

II. Breakdown of cost items

Entry costs	€9,500.00	0.95%
Product costs	€2,500.00	0.25%
Service costsB	€7,000.00	0.70%
Annual ongoing costs during the maturity	€0.00	0.00%
None	€0.00	0.00%
Exit costs		
on maturity of the product	€0.00	0.00%
None	€0.00	0.00%
if the transaction is unwound prior to maturity	€9,500.00	0.95%
Product costs	€2,500.00	0.25%
Service costsB	€7,000.00	0.70%

A transaction can be unwound prior to the maturity date only if an agreement is reached between the two parties.

III. Total costs and impact of the costs on the return

At the closing of the transaction estimated total costs amount to \in 9,500.00 or 0.95% (of which service costs account for \in 7,000.00 or 0.70% and product costs for \in 2,500.00 or 0.25%), all of which are incurred on purchase of the product. This amount frequently does not have to be paid separately; it is factored into the terms and conditions of the transaction and therefore reduces the market value of the product accordingly.

0.00%	In year 2	In year 3	In year 4	In year 5	in case of unwinding *
0.00% -2.00%	0.00%	0.00%	0.00%	0.00%	-0.95%
-4.00%					
-6.00%					

* The transaction can be unwound prior to the maturity date only if an agreement is reached between the two parties.

This cost information provides an overview of the costs associated with the purchase of the product and follow-up costs. The information set out above represents costs which can be applicable for the specified product structure. Actual costs may vary depending on the structure of the individual contract concerned. Actual costs depend on the changes in market price, the customised maturity and the structure of the product. Any personal taxes that may be incurred, such as investment income tax or withholding tax, are not taken into account in this cost information.

Regarding I. Base data for the cost information

The cost information has been calculated as an example on the basis of the data shown in section I. The cost information is provided regardless of whether a deal is entered into or not.

Regarding II. Breakdown of cost items

This section shows a detailed breakdown of the cost items into entry costs, ongoing costs during the life of the transaction and any exit costs. The entry and exit costs are one-off costs, whereas the ongoing costs are incurred over the entire maturity and are shown as an annual rate. The cost items, including the percentages, have been calculated on the basis of the example notional amount. Actual costs depend on the individual structure of the product and the market conditions applicable at the time the contract is entered into. The product can be unwound prior to the maturity date only if an agreement is reached between the two parties. Depending on the market performance of the transaction, the customer may be required to pay an unwind price as a precondition for any early termination of the product. The unwind price is not determined solely on the basis of the theoretical value of the transaction and calculated on the unwind date on the basis of market data and/or standard market pricing models in conjunction with Deutsche Bank AG internal calculation methodologies which may include a further margin in return for the early unwind. The entry costs have therefore been used as the basis for assumptions about the costs in connection with an early termination of the product. No ongoing costs are incurred in relation to this product during its lifespan.

Each cost item has been assigned a code letter, which refers to relevant additional information on the type of cost and payment terms and conditions and are as follows:

- A Product costs: The bank's purchase costs which can comprise of the costs of creating the product and include, for example, the Bank's hedging and structuring costs as well as the trader spread.
- B Service costs: The bank's costs charged for the investment service(s) and/or ancillary services provided to the client and includes, for example, the sales spread.

Regarding OTC-derivatives, both product and service costs frequently do not have to be paid separately; they are factored into the terms and conditions of the transaction.

Regarding III. Impact of the costs on the return

The estimated total costs have been calculated on the basis of the cost items shown in section II and the assumed product maturity. The chart shows the distribution of the costs over the maturity period of the product. The information in the chart is presented on an annual basis starting from the beginning of the transaction. The costs are shown as percentages, based on the notional as mentioned in section II. The first year of the transaction includes the entry costs plus the ongoing costs for the first year, the subsequent years each include the ongoing costs. The final year includes the proportionate ongoing costs plus the exit costs on maturity. Each column in the chart shows both product and service costs.

Information in this cost document may deviate from cost information provided in other sales documents (i.e. sales prospectus, key investor information documents and key information documents). A reason might be that cost information in these documents also take into account service costs such as inducements, costs for the operation of an investment account etc. Furthermore and with respect to Directive 2014/65/EU ("MiFID 2 – Directive") beginning Jan. 3rd 2018 additional guidelines regarding cost disclosure on a product level may exist. Therefore product costs in this cost information may deviate from cost information given in sales documents due to differing cost methodologies.



This cost information provides an overview of the costs associated with the purchase of the product and follow-up costs. It is based on various assumptions and estimates. Please make sure that you also refer to the important explanatory notes in section IV.

I. Base data for the cost information	
	Interest rate floor (client buys option, period premium payments)
	OTC-derivatives / off exchange
	c 1,000,000.00

II. Breakdown of cost items

Entry costs	€19,000.00	1.90%
Product costs A Service costs B	€5,000.00 €14,000.00	0.50% 1.40%
Annual ongoing costs during the maturity None 	€0.00 €0.00	0.00% 0.00%
Exit costs		
on maturity of the product ■ None	€0.00 €0.00	0.00% 0.00%
if the transaction is unwound prior to maturity	€19,000.00	1.90%
Product costs	€5,000.00	0.50%
Service costsB	€14,000.00	1.40%

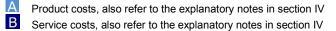
A transaction can be unwound prior to the maturity date only if an agreement is reached between the two parties.

III. Total costs and impact of the costs on the return

At the closing of the transaction estimated total costs amount to $\leq 19,000.00$ or 1.90% (of which service costs account for $\leq 14,000.00$ or 1.40% and product costs for $\leq 5,000.00$ or 0.50%), all of which are incurred on purchase of the product. This amount frequently does not have to be paid separately; it is factored into the terms and conditions of the transaction and therefore reduces the market value of the product accordingly.

0.00%	In year 1	In year 2	In year 3	In year 4	In year 5	In year 6	In year 7	In year 8	In year 9	In year 10	in case of unwinding *
0.00%		0.00%	0.00%	0.00%	0.00%	0.00%	0.00%	0.00%	0.00%	0.00%	
-4.00%	-1.90%										-1.90%
-6.00%											

*The transaction can be unwound prior to the maturity date only if an agreement is reached between the two parties.



This cost information provides an overview of the costs associated with the purchase of the product and follow-up costs. The information set out above represents costs which can be applicable for the specified product structure. Actual costs may vary depending on the structure of the individual contract concerned. Actual costs depend on the changes in market price, the customised maturity and the structure of the product. Any personal taxes that may be incurred, such as investment income tax or withholding tax, are not taken into account in this cost information.

Regarding I. Base data for the cost information

The cost information has been calculated as an example on the basis of the data shown in section I. The cost information is provided regardless of whether a deal is entered into or not.

Regarding II. Breakdown of cost items

This section shows a detailed breakdown of the cost items into entry costs, ongoing costs during the life of the transaction and any exit costs. The entry and exit costs are one-off costs, whereas the ongoing costs are incurred over the entire maturity and are shown as an annual rate. The cost items, including the percentages, have been calculated on the basis of the example notional amount. Actual costs depend on the individual structure of the product and the market conditions applicable at the time the contract is entered into. The product can be unwound prior to the maturity date only if an agreement is reached between the two parties. Depending on the market performance of the transaction, the customer may be required to pay an unwind price as a precondition for any early termination of the product. The unwind price is not determined solely on the basis of the theoretical value of the transaction and calculated on the unwind date on the basis of market data and/or standard market pricing models in conjunction with Deutsche Bank AG internal calculation methodologies which may include a further margin in return for the early unwind. The entry costs have therefore been used as the basis for assumptions about the costs in connection with an early termination of the product. No ongoing costs are incurred in relation to this product during its lifespan.

Each cost item has been assigned a code letter, which refers to relevant additional information on the type of cost and payment terms and conditions and are as follows:

- A Product costs: The bank's purchase costs which can comprise of the costs of creating the product and include, for example, the Bank's hedging and structuring costs as well as the trader spread.
- B Service costs: The bank's costs charged for the investment service(s) and/or ancillary services provided to the client and includes, for example, the sales spread.

Regarding OTC-derivatives, both product and service costs frequently do not have to be paid separately; they are factored into the terms and conditions of the transaction.

Regarding III. Impact of the costs on the return

The estimated total costs have been calculated on the basis of the cost items shown in section II and the assumed product maturity. The chart shows the distribution of the costs over the maturity period of the product. The information in the chart is presented on an annual basis starting from the beginning of the transaction. The costs are shown as percentages, based on the notional as mentioned in section II. The first year of the transaction includes the entry costs plus the ongoing costs for the first year, the subsequent years each include the ongoing costs. The final year includes the proportionate ongoing costs plus the exit costs on maturity. Each column in the chart shows both product and service costs.

Information in this cost document may deviate from cost information provided in other sales documents (i.e. sales prospectus, key investor information documents and key information documents). A reason might be that cost information in these documents also take into account service costs such as inducements, costs for the operation of an investment account etc. Furthermore and with respect to Directive 2014/65/EU ("MiFID 2 – Directive") beginning Jan. 3rd 2018 additional guidelines regarding cost disclosure on a product level may exist. Therefore product costs in this cost information may deviate from cost information given in sales documents due to differing cost methodologies.



This cost information provides an overview of the costs associated with the purchase of the product and follow-up costs. It is based on various assumptions and estimates. Please make sure that you also refer to the important explanatory notes in section IV.

I. Base data for the cost information	
Product	Interest rate floor (client sells option)
Type of transaction / execution venue	OTC-derivatives / off exchange
Maturity / currency or currency pair	
Notional / Reference amount for the following cost details	€1,000,000.00

II. Breakdown of cost items

Entry costs	€9,500.00	0.95%
Product costs B	€2,500.00 €7,000.00	0.25% 0.70%
Annual ongoing costs during the maturity None 	€0.00 €0.00	0.00% 0.00%
Exit costs		
on maturity of the product None 	€0.00 €0.00	0.00% 0.00%
if the transaction is unwound prior to maturity	€9,500.00	0.95%
Product costs	€2,500.00	0.25%
Service costsB	€7,000.00	0.70%

A transaction can be unwound prior to the maturity date only if an agreement is reached between the two parties.

III. Total costs and impact of the costs on the return

At the closing of the transaction estimated total costs amount to \in 9,500.00 or 0.95% (of which service costs account for \in 7,000.00 or 0.70% and product costs for \in 2,500.00 or 0.25%), all of which are incurred on purchase of the product. This amount frequently does not have to be paid separately; it is factored into the terms and conditions of the transaction and therefore reduces the market value of the product accordingly.

0.00%		In year 2	In year 3	In year 4	In year 5	in case of unwinding *
	0.95%_	0.00%		0.00%	0.00%	-0.95%
-4.00%						
-6.00%						

* The transaction can be unwound prior to the maturity date only if an agreement is reached between the two parties.

This cost information provides an overview of the costs associated with the purchase of the product and follow-up costs. The information set out above represents costs which can be applicable for the specified product structure. Actual costs may vary depending on the structure of the individual contract concerned. Actual costs depend on the changes in market price, the customised maturity and the structure of the product. Any personal taxes that may be incurred, such as investment income tax or withholding tax, are not taken into account in this cost information.

Regarding I. Base data for the cost information

The cost information has been calculated as an example on the basis of the data shown in section I. The cost information is provided regardless of whether a deal is entered into or not.

Regarding II. Breakdown of cost items

This section shows a detailed breakdown of the cost items into entry costs, ongoing costs during the life of the transaction and any exit costs. The entry and exit costs are one-off costs, whereas the ongoing costs are incurred over the entire maturity and are shown as an annual rate. The cost items, including the percentages, have been calculated on the basis of the example notional amount. Actual costs depend on the individual structure of the product and the market conditions applicable at the time the contract is entered into. The product can be unwound prior to the maturity date only if an agreement is reached between the two parties. Depending on the market performance of the transaction, the customer may be required to pay an unwind price as a precondition for any early termination of the product. The unwind price is not determined solely on the basis of the theoretical value of the transaction and calculated on the unwind date on the basis of market data and/or standard market pricing models in conjunction with Deutsche Bank AG internal calculation methodologies which may include a further margin in return for the early unwind. The entry costs have therefore been used as the basis for assumptions about the costs in connection with an early termination of the product. No ongoing costs are incurred in relation to this product during its lifespan.

Each cost item has been assigned a code letter, which refers to relevant additional information on the type of cost and payment terms and conditions and are as follows:

- A Product costs: The bank's purchase costs which can comprise of the costs of creating the product and include, for example, the Bank's hedging and structuring costs as well as the trader spread.
- B Service costs: The bank's costs charged for the investment service(s) and/or ancillary services provided to the client and includes, for example, the sales spread.

Regarding OTC-derivatives, both product and service costs frequently do not have to be paid separately; they are factored into the terms and conditions of the transaction.

Regarding III. Impact of the costs on the return

The estimated total costs have been calculated on the basis of the cost items shown in section II and the assumed product maturity. The chart shows the distribution of the costs over the maturity period of the product. The information in the chart is presented on an annual basis starting from the beginning of the transaction. The costs are shown as percentages, based on the notional as mentioned in section II. The first year of the transaction includes the entry costs plus the ongoing costs for the first year, the subsequent years each include the ongoing costs. The final year includes the proportionate ongoing costs plus the exit costs on maturity. Each column in the chart shows both product and service costs.

Information in this cost document may deviate from cost information provided in other sales documents (i.e. sales prospectus, key investor information documents and key information documents). A reason might be that cost information in these documents also take into account service costs such as inducements, costs for the operation of an investment account etc. Furthermore and with respect to Directive 2014/65/EU ("MiFID 2 – Directive") beginning Jan. 3rd 2018 additional guidelines regarding cost disclosure on a product level may exist. Therefore product costs in this cost information may deviate from cost information given in sales documents due to differing cost methodologies.



This cost information provides an overview of the costs associated with the purchase of the product and follow-up costs. It is based on various assumptions and estimates. Please make sure that you also refer to the important explanatory notes in section IV.

I. Base data for the cost information	
Product	Interest rate floor (client sells option)
Type of transaction / execution venue	OTC-derivatives / off exchange
Maturity / currency or currency pair	
Notional / Reference amount for the following cost details	€1,000,000.00

II. Breakdown of cost items

Entry costs Product costs Service costs B	€19,000.00 €5,000.00 €14,000.00	1.90% 0.50% 1.40%
Annual ongoing costs during the maturity None 	€0.00 €0.00	0.00% 0.00%
Exit costs		
on maturity of the product ■ None	€0.00 €0.00	0.00% 0.00%
if the transaction is unwound prior to maturity	€19,000.00	1.90%
Product costs	€5,000.00	0.50%
Service costs	€14,000.00	1.40%

A transaction can be unwound prior to the maturity date only if an agreement is reached between the two parties.

III. Total costs and impact of the costs on the return

At the closing of the transaction estimated total costs amount to $\leq 19,000.00$ or 1.90% (of which service costs account for $\leq 14,000.00$ or 1.40% and product costs for $\leq 5,000.00$ or 0.50%), all of which are incurred on purchase of the product. This amount frequently does not have to be paid separately; it is factored into the terms and conditions of the transaction and therefore reduces the market value of the product accordingly.

0.00%	In year 1	In year 2	In year 3	In year 4	In year 5	In year 6	In year 7	In year 8	In year 9	In year 10	in case of unwinding *
0.00%		0.00%	0.00%	0.00%	0.00%	0.00%	0.00%	0.00%	0.00%	0.00%	
-2.00%	-1.90%										-1.90%
-6.00%											

*The transaction can be unwound prior to the maturity date only if an agreement is reached between the two parties.

This cost information provides an overview of the costs associated with the purchase of the product and follow-up costs. The information set out above represents costs which can be applicable for the specified product structure. Actual costs may vary depending on the structure of the individual contract concerned. Actual costs depend on the changes in market price, the customised maturity and the structure of the product. Any personal taxes that may be incurred, such as investment income tax or withholding tax, are not taken into account in this cost information.

Regarding I. Base data for the cost information

The cost information has been calculated as an example on the basis of the data shown in section I. The cost information is provided regardless of whether a deal is entered into or not.

Regarding II. Breakdown of cost items

This section shows a detailed breakdown of the cost items into entry costs, ongoing costs during the life of the transaction and any exit costs. The entry and exit costs are one-off costs, whereas the ongoing costs are incurred over the entire maturity and are shown as an annual rate. The cost items, including the percentages, have been calculated on the basis of the example notional amount. Actual costs depend on the individual structure of the product and the market conditions applicable at the time the contract is entered into. The product can be unwound prior to the maturity date only if an agreement is reached between the two parties. Depending on the market performance of the transaction, the customer may be required to pay an unwind price as a precondition for any early termination of the product. The unwind price is not determined solely on the basis of the theoretical value of the transaction and calculated on the unwind date on the basis of market data and/or standard market pricing models in conjunction with Deutsche Bank AG internal calculation methodologies which may include a further margin in return for the early unwind. The entry costs have therefore been used as the basis for assumptions about the costs in connection with an early termination of the product. No ongoing costs are incurred in relation to this product during its lifespan.

Each cost item has been assigned a code letter, which refers to relevant additional information on the type of cost and payment terms and conditions and are as follows:

- A Product costs: The bank's purchase costs which can comprise of the costs of creating the product and include, for example, the Bank's hedging and structuring costs as well as the trader spread.
- B Service costs: The bank's costs charged for the investment service(s) and/or ancillary services provided to the client and includes, for example, the sales spread.

Regarding OTC-derivatives, both product and service costs frequently do not have to be paid separately; they are factored into the terms and conditions of the transaction.

Regarding III. Impact of the costs on the return

The estimated total costs have been calculated on the basis of the cost items shown in section II and the assumed product maturity. The chart shows the distribution of the costs over the maturity period of the product. The information in the chart is presented on an annual basis starting from the beginning of the transaction. The costs are shown as percentages, based on the notional as mentioned in section II. The first year of the transaction includes the entry costs plus the ongoing costs for the first year, the subsequent years each include the ongoing costs. The final year includes the proportionate ongoing costs plus the exit costs on maturity. Each column in the chart shows both product and service costs.

Information in this cost document may deviate from cost information provided in other sales documents (i.e. sales prospectus, key investor information documents and key information documents). A reason might be that cost information in these documents als o take into account service costs such as inducements, costs for the operation of an investment account etc. Furthermore and with respect to Directive 2014/65/EU ("MiFID 2 – Directive") beginning Jan. 3rd 2018 additional guidelines regarding cost disclosure on a product level may exist. Therefore product costs in this cost information may deviate from cost information given in sales documents due to differing cost methodologies.



This cost information provides an overview of the costs associated with the purchase of the product and follow-up costs. It is based on various assumptions and estimates. Please make sure that you also refer to the important explanatory notes in section IV.

I. Base data for the cost information	
Product Type of transaction / execution venue Maturity / currency or currency pair	OTC-derivatives / off exchange
Notional / Reference amount for the following cost details	€1,000,000.00
II. Breakdown of cost items	

Entry costs	€9,500.00	0.95%
Product costs A	€2,500.00	0.25%
Service costs	€7,000.00	0.70%
Annual ongoing costs during the maturity	€0.00	0.00%
None	€0.00	0.00%
Exit costs		
on maturity of the product	€0.00	0.00%
None	€0.00	0.00%
if the transaction is unwound prior to maturity	€9,500.00	0.95%
Product costs	€2,500.00	0.25%
Service costs	€7,000.00	0.70%

A transaction can be unwound prior to the maturity date only if an agreement is reached between the two parties.

III. Total costs and impact of the costs on the return

At the closing of the transaction estimated total costs amount to \in 9,500.00 or 0.95% (of which service costs account for \in 7,000.00 or 0.70% and product costs for \in 2,500.00 or 0.25%), all of which are incurred on purchase of the product. This amount frequently does not have to be paid separately; it is factored into the terms and conditions of the transaction and therefore reduces the market value of the product accordingly.

0.00%		In year 2	In year 3	In year 4	In year 5	in case of unwinding *
	0.95%	0.00%	0.00%	0.00%	0.00%	-0.95%
-4.00%						
-6.00%						

* The transaction can be unwound prior to the maturity date only if an agreement is reached between the two parties.

This cost information provides an overview of the costs associated with the purchase of the product and follow-up costs. The information set out above represents costs which can be applicable for the specified product structure. Actual costs may vary depending on the structure of the individual contract concerned. Actual costs depend on the changes in market price, the customised maturity and the structure of the product. Any personal taxes that may be incurred, such as investment income tax or withholding tax, are not taken into account in this cost information.

Regarding I. Base data for the cost information

The cost information has been calculated as an example on the basis of the data shown in section I. The cost information is provided regardless of whether a deal is entered into or not.

Regarding II. Breakdown of cost items

This section shows a detailed breakdown of the cost items into entry costs, ongoing costs during the life of the transaction and any exit costs. The entry and exit costs are one-off costs, whereas the ongoing costs are incurred over the entire maturity and are shown as an annual rate. The cost items, including the percentages, have been calculated on the basis of the example notional amount. Actual costs depend on the individual structure of the product and the market conditions applicable at the time the contract is entered into. The product can be unwound prior to the maturity date only if an agreement is reached between the two parties. Depending on the market performance of the transaction, the customer may be required to pay an unwind price as a precondition for any early termination of the product. The unwind price is not determined solely on the basis of the theoretical value of the transaction and calculated on the unwind date on the basis of market data and/or standard market pricing models in conjunction with Deutsche Bank AG internal calculation methodologies which may include a further margin in return for the early unwind. The entry costs have therefore been used as the basis for assumptions about the costs in connection with an early termination of the product. No ongoing costs are incurred in relation to this product during its lifespan.

Each cost item has been assigned a code letter, which refers to relevant additional information on the type of cost and payment terms and conditions and are as follows:

- A Product costs: The bank's purchase costs which can comprise of the costs of creating the product and include, for example, the Bank's hedging and structuring costs as well as the trader spread.
- B Service costs: The bank's costs charged for the investment service(s) and/or ancillary services provided to the client and includes, for example, the sales spread.

Regarding OTC-derivatives, both product and service costs frequently do not have to be paid separately; they are factored into the terms and conditions of the transaction.

Regarding III. Impact of the costs on the return

The estimated total costs have been calculated on the basis of the cost items shown in section II and the assumed product maturity. The chart shows the distribution of the costs over the maturity period of the product. The information in the chart is presented on an annual basis starting from the beginning of the transaction. The costs are shown as percentages, based on the notional as mentioned in section II. The first year of the transaction includes the entry costs plus the ongoing costs for the first year, the subsequent years each include the ongoing costs. The final year includes the proportionate ongoing costs plus the exit costs on maturity. Each column in the chart shows both product and service costs.

Information in this cost document may deviate from cost information provided in other sales documents (i.e. sales prospectus, key investor information documents and key information documents). A reason might be that cost information in these documents also take into account service costs such as inducements, costs for the operation of an investment account etc. Furthermore and with respect to Directive 2014/65/EU ("MiFID 2 – Directive") beginning Jan. 3rd 2018 additional guidelines regarding cost disclosure on a product level may exist. Therefore product costs in this cost information may deviate from cost information given in sales documents due to differing cost methodologies.



This cost information provides an overview of the costs associated with the purchase of the product and follow-up costs. It is based on various assumptions and estimates. Please make sure that you also refer to the important explanatory notes in section IV.

I. Base data for the cost information	
Product	Interest rate floor (client sells option, period premium payments)
Type of transaction / execution venue	OTC-derivatives / off exchange
Maturity / currency or currency pair	
Notional / Reference amount for the following cost details	€1,000,000.00

II. Breakdown of cost items

Entry costs	€19,000.00	1.90%
Product costs	€5,000.00	0.50%
Service costs B	€14,000.00	1.40%
Annual ongoing costs during the maturity	€0.00	0.00%
None	€0.00	0.00%
Exit costs		
on maturity of the product	€0.00	0.00%
None	€0.00	0.00%
if the transaction is unwound prior to maturity	€19,000.00	1.90%
Product costs	€5,000.00	0.50%
Service costsB	€14,000.00	1.40%


A transaction can be unwound prior to the maturity date only if an agreement is reached between the two parties.

III. Total costs and impact of the costs on the return

At the closing of the transaction estimated total costs amount to $\leq 19,000.00$ or 1.90% (of which service costs account for $\leq 14,000.00$ or 1.40% and product costs for $\leq 5,000.00$ or 0.50%), all of which are incurred on purchase of the product. This amount frequently does not have to be paid separately; it is factored into the terms and conditions of the transaction and therefore reduces the market value of the product accordingly.

0.00%	In year 1	In year 2	In year 3	In year 4	In year 5	In year 6	In year 7	In year 8	In year 9	In year 10	in case of unwinding *
0.00%		0.00%	0.00%	0.00%	0.00%	0.00%	0.00%	0.00%	0.00%	0.00%	
-4.00%	-1.90%										-1.90%
-6.00%											

*The transaction can be unwound prior to the maturity date only if an agreement is reached between the two parties.



This cost information provides an overview of the costs associated with the purchase of the product and follow-up costs. The information set out above represents costs which can be applicable for the specified product structure. Actual costs may vary depending on the structure of the individual contract concerned. Actual costs depend on the changes in market price, the customised maturity and the structure of the product. Any personal taxes that may be incurred, such as investment income tax or withholding tax, are not taken into account in this cost information.

Regarding I. Base data for the cost information

The cost information has been calculated as an example on the basis of the data shown in section I. The cost information is provided regardless of whether a deal is entered into or not.

Regarding II. Breakdown of cost items

This section shows a detailed breakdown of the cost items into entry costs, ongoing costs during the life of the transaction and any exit costs. The entry and exit costs are one-off costs, whereas the ongoing costs are incurred over the entire maturity and are shown as an annual rate. The cost items, including the percentages, have been calculated on the basis of the example notional amount. Actual costs depend on the individual structure of the product and the market conditions applicable at the time the contract is entered into. The product can be unwound prior to the maturity date only if an agreement is reached between the two parties. Depending on the market performance of the transaction, the customer may be required to pay an unwind price as a precondition for any early termination of the product. The unwind price is not determined solely on the basis of the theoretical value of the transaction and calculated on the unwind date on the basis of market data and/or standard market pricing models in conjunction with Deutsche Bank AG internal calculation methodologies which may include a further margin in return for the early unwind. The entry costs have therefore been used as the basis for assumptions about the costs in connection with an early termination of the product. No ongoing costs are incurred in relation to this product during its lifespan.

Each cost item has been assigned a code letter, which refers to relevant additional information on the type of cost and payment terms and conditions and are as follows:

- A Product costs: The bank's purchase costs which can comprise of the costs of creating the product and include, for example, the Bank's hedging and structuring costs as well as the trader spread.
- B Service costs: The bank's costs charged for the investment service(s) and/or ancillary services provided to the client and includes, for example, the sales spread.

Regarding OTC-derivatives, both product and service costs frequently do not have to be paid separately; they are factored into the terms and conditions of the transaction.

Regarding III. Impact of the costs on the return

The estimated total costs have been calculated on the basis of the cost items shown in section II and the assumed product maturity. The chart shows the distribution of the costs over the maturity period of the product. The information in the chart is presented on an annual basis starting from the beginning of the transaction. The costs are shown as percentages, based on the notional as mentioned in section II. The first year of the transaction includes the entry costs plus the ongoing costs for the first year, the subsequent years each include the ongoing costs. The final year includes the proportionate ongoing costs plus the exit costs on maturity. Each column in the chart shows both product and service costs.

Information in this cost document may deviate from cost information provided in other sales documents (i.e. sales prospectus, key investor information documents and key information documents). A reason might be that cost information in these documents also take into account service costs such as inducements, costs for the operation of an investment account etc. Furthermore and with respect to Directive 2014/65/EU ("MiFID 2 – Directive") beginning Jan. 3rd 2018 additional guidelines regarding cost disclosure on a product level may exist. Therefore product costs in this cost information may deviate from cost information given in sales documents due to differing cost methodologies.